

## PORTER HOUSE



### CITY RIVER PARK CLUB

\*

### CONTEMPORARY RIVERSIDE LIVING AT PORTER HOUSE

Sitting on the banks of the River Lea and the new 2.5 acre park, Porter House has an enviable position within the sought after Poplar Riverside. A vibrant new neighbourhood with a 500m riverside walk with a pub as well as cafes, a creche, supermarket and shops.

The collection of 176 contemporary apartments at Porter House all benefit from private outdoor space and a residents roof terrace with views over the beautifully landscaped park. The Riverside Club, located within Porter House, gives residents direct access to 16,000 sq ft of superb facilities.

Designed by Bergman Interiors, the Riverside Club includes a large co-working suite with open plan spaces, bookable meeting rooms as well as private outdoor terrace, a lobby-style Great Room, private cinema and games room. The first floor Riverside Spa features an impressive 20m pool, vitality pool, salt inhalation and steam room with wide views of the River Lea.

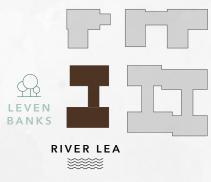
#### WELCOME TO POPLAR RIVERSIDE LIVING.



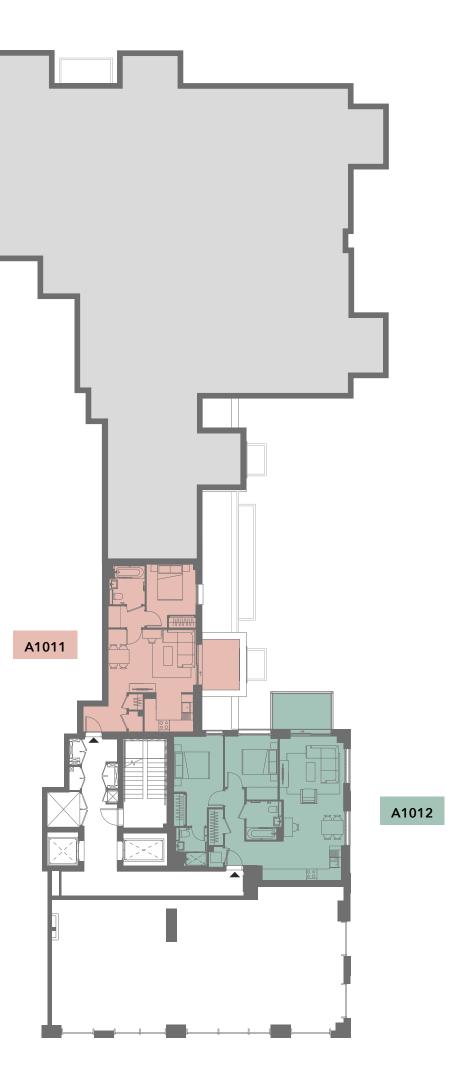
### 1<sup>st</sup> Floor



| APT.  | NO. BEDROOMS    | TOTAL<br>SQ M | TOTAL<br>SQ FT |
|-------|-----------------|---------------|----------------|
| A1011 | 1 bedroom suite | 47.5 sq m     | 511 sq ft      |
| A1012 | 2 bedroom       | 72.5 sq m     | 780 sq ft      |



Floorplans shown for Poplar Riverside are for approximate measurements only. Exact layouts and sizes may vary. All measurements may vary within a tolerance of 5%. The dimensions are not intended to be used for carpet sizes, appliance sizes or items of furniture.

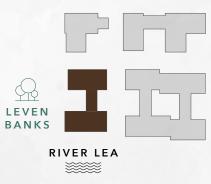




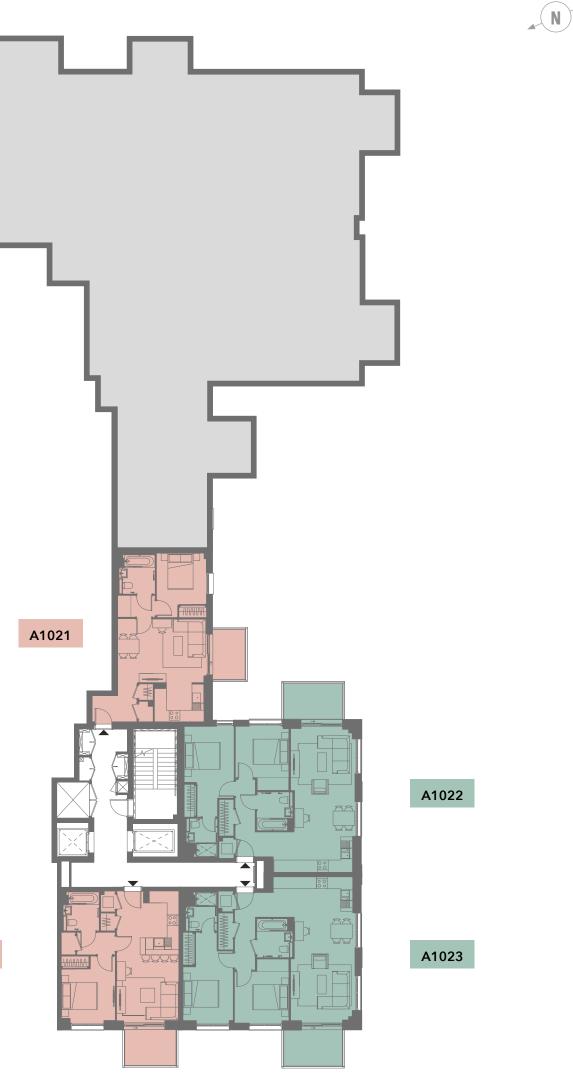
### 2<sup>ND</sup> FLOOR



| ADT   |                 | TOTAL         | τοται          |
|-------|-----------------|---------------|----------------|
| APT.  | NO. BEDROOMS    | TOTAL<br>SQ M | TOTAL<br>SQ FT |
| A1021 | 1 bedroom suite | 47.5 sq m     | 511 sq ft      |
| A1022 | 2 bedroom       | 72.5 sq m     | 780 sq ft      |
| A1023 | 2 bedroom       | 72.9 sq m     | 785 sq ft      |
| A1024 | 1 bedroom suite | 47.5 sq m     | 511 sq ft      |



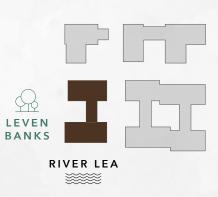
Floorplans shown for Poplar Riverside are for approximate measurements only. Exact layouts and sizes may vary. All measurements may vary within a tolerance of 5%. The dimensions are not intended to be used for carpet sizes, appliance sizes or items of furniture. A1024



### 3<sup>RD</sup> FLOOR



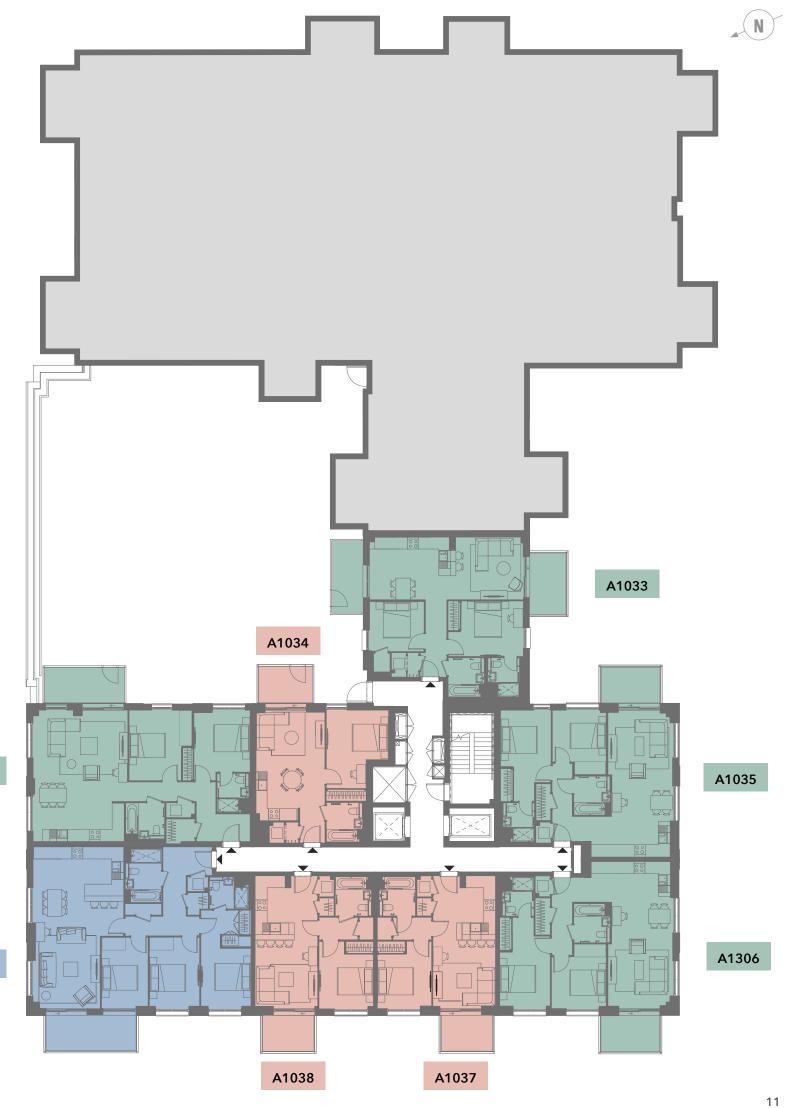
| APT.  | NO. BEDROOMS    | TOTAL<br>SQ M | TOTAL<br>SQ FT |
|-------|-----------------|---------------|----------------|
| A1031 | 3 bedroom       | 103.2 sq m    | 1111 sq ft     |
| A1032 | 2 bedroom       | 86.4 sq m     | 930 sq ft      |
| A1033 | 2 bedroom       | 70.1 sq m     | 754 sq ft      |
| A1034 | 1 bedroom suite | 46.7 sq m     | 503 sq ft      |
| A1035 | 2 bedroom       | 72.5 sq m     | 780 sq ft      |
| A1036 | 2 bedroom       | 72.9 sq m     | 785 sq ft      |
| A1037 | 1 bedroom suite | 47.5 sq m     | 511 sq ft      |
| A1038 | 1 bedroom suite | 47.6 sq m     | 512 sq ft      |



Floorplans shown for Poplar Riverside are for approximate measurements only. Exact layouts and sizes may vary. All measurements may vary within a tolerance of 5%. The dimensions are not intended to be used for carpet sizes, appliance sizes or items of furniture. A1032

A1031

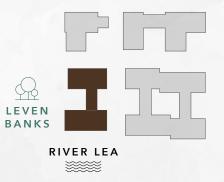
10



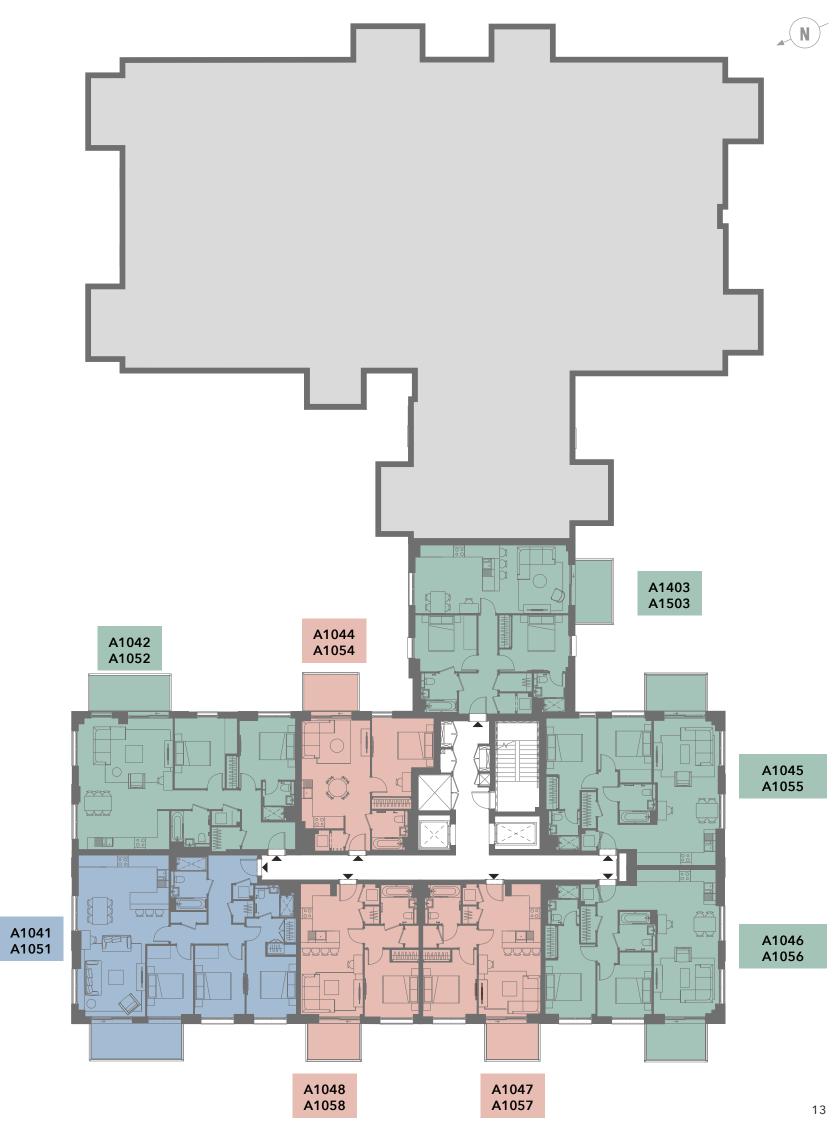
### 4<sup>TH</sup> & 5<sup>TH</sup> **FLOOR**



| APT.         | NO. BEDROOMS    | TOTAL<br>SQ M | TOTAL<br>SQ FT |
|--------------|-----------------|---------------|----------------|
| A1041, A1051 | 3 bedroom       | 103.2 sq m    | 1111 sq ft     |
| A1042, A1052 | 2 bedroom       | 86.4 sq m     | 930 sq ft      |
| A1043, A1053 | 2 bedroom       | 78.1 sq m     | 841 sq ft      |
| A1044, A1054 | 1 bedroom suite | 46.7 sq m     | 503 sq ft      |
| A1045, A1055 | 2 bedroom       | 72.5 sq m     | 780 sq ft      |
| A1046, A1056 | 2 bedroom       | 72.9 sq m     | 785 sq ft      |
| A1047, A1057 | 1 bedroom suite | 47.5 sq m     | 511 sq ft      |
| A1048, A1058 | 1 bedroom suite | 47.6 sq m     | 512 sq ft      |




Floorplans shown for Poplar Riverside are for approximate measurements only. Exact layouts and sizes may vary. All measurements may vary within a tolerance of 5%.The dimensions are not intended to be used for carpet sizes, appliance sizes or items of furniture.



# 6<sup>TH</sup> - 8<sup>TH</sup> **FLOOR**



TOTAL TOTAL APT. **NO. BEDROOMS** SQ M SQ FT A1061, A1071, A1081 3 bedroom 103.2 sq m 1111 sq ft A1062, A1072, A1082 2 bedroom 930 sq ft 86.4 sq m 46.7 sq m A1063, A1073, A1083 1 bedroom suite 503 sq ft A1064, A1074, A1084 2 bedroom 72.5 sq m 780 sq ft A1065, A1075, A1085 2 bedroom 72.9 sq m 785 sq ft 511 sq ft A1066, A1076, A1086 47.5 sq m 1 bedroom suite A1067, A1077, A1087 1 bedroom suite 47.6 sq m 512 sq ft



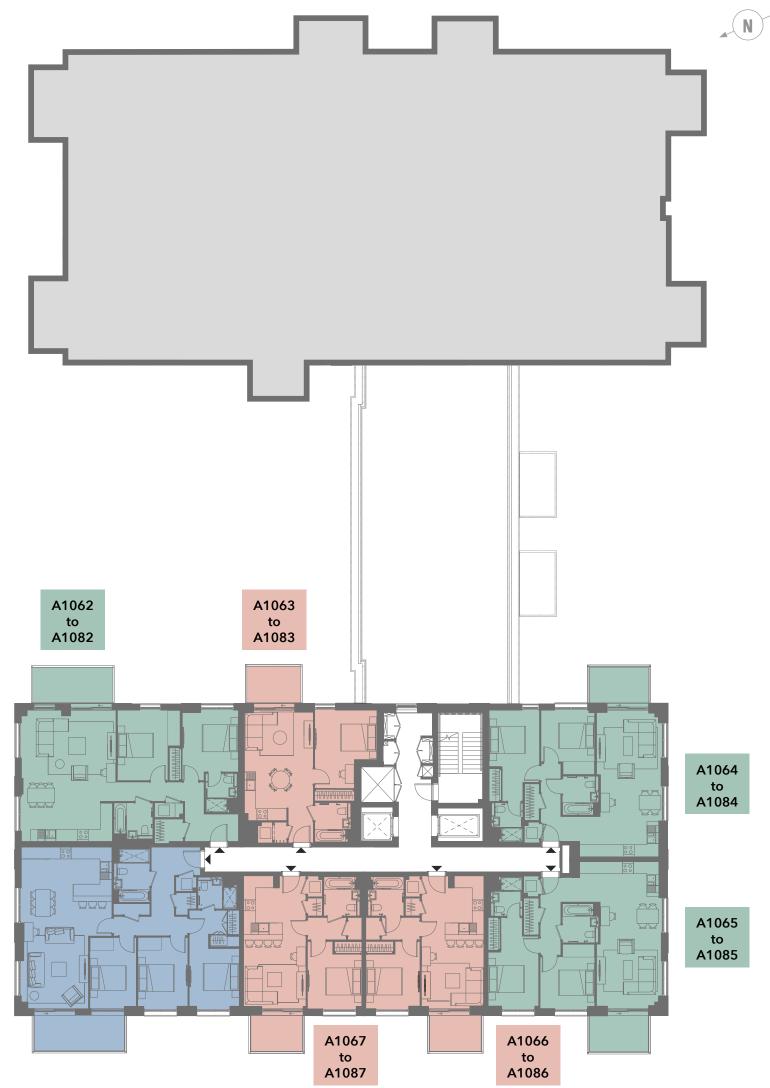
Floorplans shown for Poplar Riverside are for approximate measurements only. Exact layouts and sizes may vary. All measurements may vary within a tolerance of 5%.The dimensions are not intended to be used for carpet sizes, appliance sizes or items of furniture.

to A1082

A1061

to

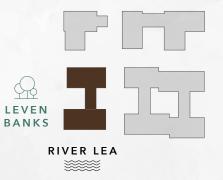
A1081



### **9**<sup>TH</sup> - **12**<sup>TH</sup> FLOOR



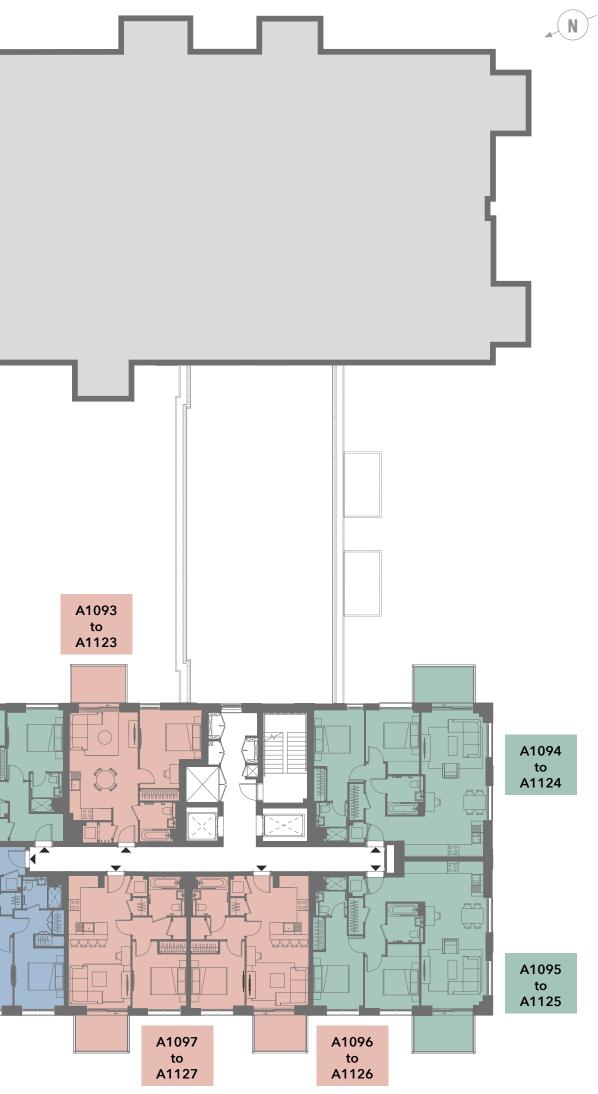
**NO. BEDROOMS** TOTAL TOTAL APT. SQ FT SQ M A1091, A1101, A1111, A1121 3 bedroom 103.2 sq m 1111 sq ft A1092, A1102, A1112, A1122 2 bedroom 930 sq ft 86.4 sq m 46.7 sq m A1093, A1103, A1113, A1123 1 bedroom suite 503 sq ft A1094, A1104, A1114, A1124 2 bedroom 72.5 sq m 780 sq ft A1095, A1105, A1115, A1125 2 bedroom 72.9 sq m 785 sq ft 511 sq ft **A1096, A1106, A1116, A1126** 1 bedroom suite 47.5 sq m **A1097, A1107, A1117, A1127** 1 bedroom suite 47.6 sq m 512 sq ft



Floorplans shown for Poplar Riverside are for approximate measurements only. Exact layouts and sizes may vary. All measurements may vary within a tolerance of 5%.The dimensions are not intended to be used for carpet sizes, appliance sizes or items of furniture.

A1092 to A1122 A1091 A1121

to



### 13<sup>th</sup> Floor



| L     |           |
|-------|-----------|
| sq ft |           |
| sq ft | RIVER LEA |

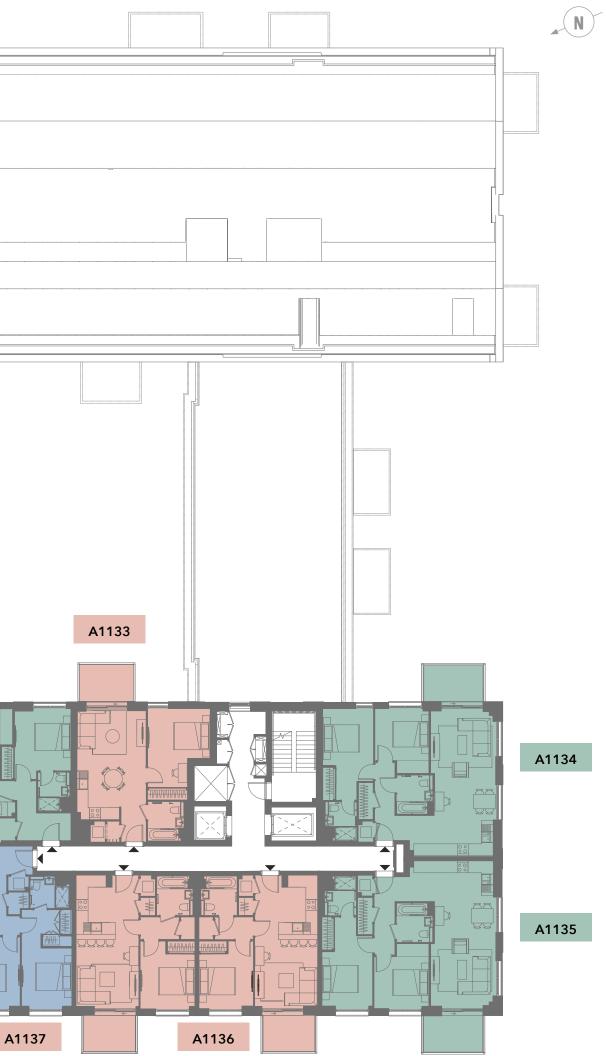
Floorplans shown for Poplar Riverside are for approximate measurements only. Exact layouts and sizes may vary. All measurements may vary within a tolerance of 5%.The dimensions are not intended to be used for carpet sizes, appliance sizes or items of furniture.

A1132

...

A1131






# 14<sup>TH</sup> FLOOR

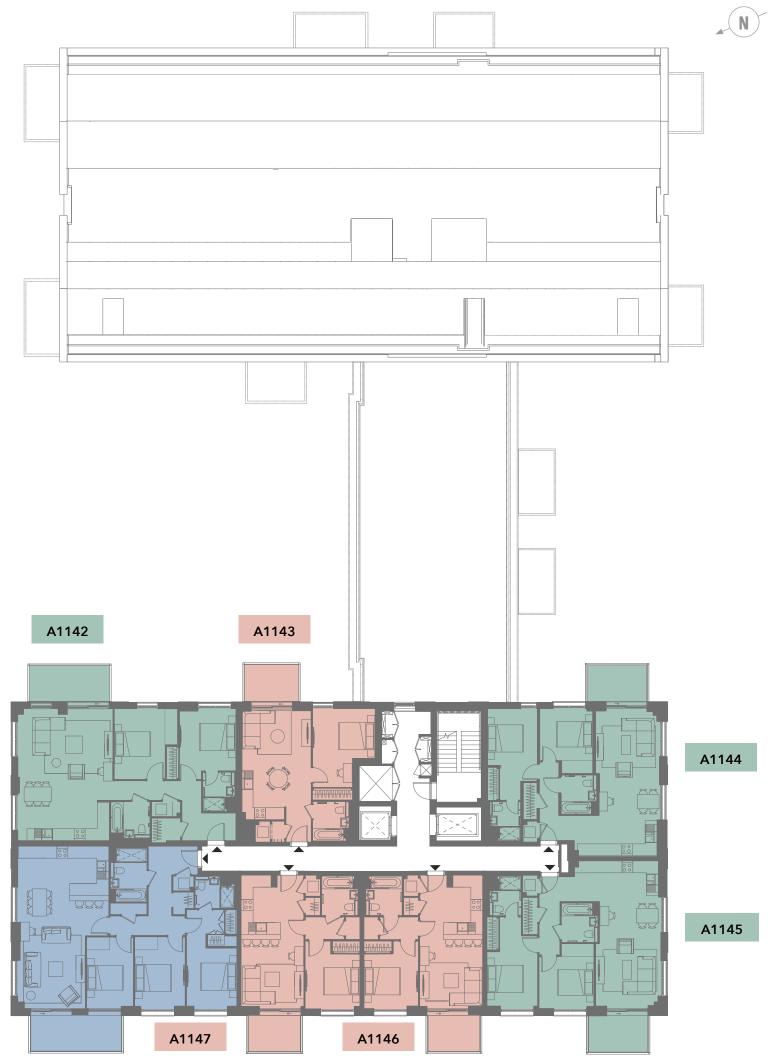


| APT.  | NO. BEDROOMS    | TOTAL<br>SQ M | TOTAL<br>SQ FT |
|-------|-----------------|---------------|----------------|
| A1141 | 3 bedroom       | 103.2 sq m    | 1111 sq ft     |
| A1142 | 2 bedroom       | 86.4 sq m     | 930 sq ft      |
| A1143 | 1 bedroom suite | 46.7 sq m     | 503 sq ft      |
| A1144 | 2 bedroom       | 72.5 sq m     | 780 sq ft      |
| A1145 | 2 bedroom       | 72.9 sq m     | 785 sq ft      |
| A1146 | 1 bedroom suite | 47.5 sq m     | 511 sq ft      |
| A1147 | 1 bedroom suite | 47.6 sq m     | 512 sq ft      |



Floorplans shown for Poplar Riverside are for approximate measurements only. Exact layouts and sizes may vary. All measurements may vary within a tolerance of 5%. The dimensions are not intended to be used for carpet sizes, appliance sizes or items of furniture.

A1141



### THE RIVERSIDE



### GROUND FLOOR

### **GROUND FLOOR** RESIDENTS FACILITIES

- 1. Meeting room
- 2. The Workspace
- 3. Private call booth
- 4. The Great Room
- 5. Games room
- 6. Cinema room
- 7. Cards room









## FIRST FLOOR


### **FIRST FLOOR RESIDENTS FACILITIES**

9)

- 1. Residents' lounge
- 2. Spa reception
- 3. Changing rooms
- 4. Steam room
- 5. Sauna
- 6. Experience shower
- 7. Salt room
- 8. Vitality pool
- 9. 20m swimming pool







PORTER HOUSE



### VISIT OUR SALES AND MARKETING SUITE OR BOOK A VIRTUAL VIEWING:

Poplar Riverside Sales and Marketing Suite Leven Road, Poplar, London E14 0GQ

Monday – Saturday 10am – 6pm. Sunday and Bank Holidays 10am – 4pm

020 3326 2617 sales.poplarriverside@stwilliam.co.uk @BerkeleyGroupUKberkeley\_group

### WWW.POPLARRIVERSIDE.CO.UK





The information in this document is indicative and is intended to act as a guide only as to the finished product. Accordingly, due to St William's policy of continuous improvement, the finished product may vary from the information provided. These particulars should not be relied upon as statements of fact or representations and applicants must satisfy themselves by inspection or otherwise as to their correctness. This information does not constitute a contract or warranty. Poplar Riverside is a marketing name and will not necessarily form part of the approved postal address. Applicants are advised to contact St William to ascertain the availability of any particular property. Floorplans shown for Poplar Riverside are for approximate measurements only. Exact layouts and sizes may vary. All measurements may vary within a tolerance of 5%. The dimensions are not intended to be used for carpet sizes, applicance sizes or items of furniture. Computergenerated images are indicative only and subject to change. Lifestyle images and illustrations are indicative only. Maps are not to scale and show approximate locations only. Travel times taken from google.co.uk/maps, tfl.gov.uk and crossrail.co.uk. Your attention is drawn to the fact that it may not be possible to personalise your home. Choices and options are subject to time frames, availability and change. W351/23CA/0522 Computergenerated images are indicative only and subject to change.



PORTER HOUSE



