# POPLAR RIVERSIDE E14

### CITY. PARK. RIVER. CLUB.

Poplar Riverside is set to become one of East London's most vibrant neighbourhoods, located on the banks of the River Lea offering over 2,800 homes, a beautiful new 2.5 acre park and world-class residents' facilities. Within the Lower Lea Valley, which is currently undergoing rapid change.

Set within Zone 2/3 and only a 12 minute cycle ride to Canary Wharf, Poplar Riverside will open up green space and river walkways for both residents and the public to enjoy.

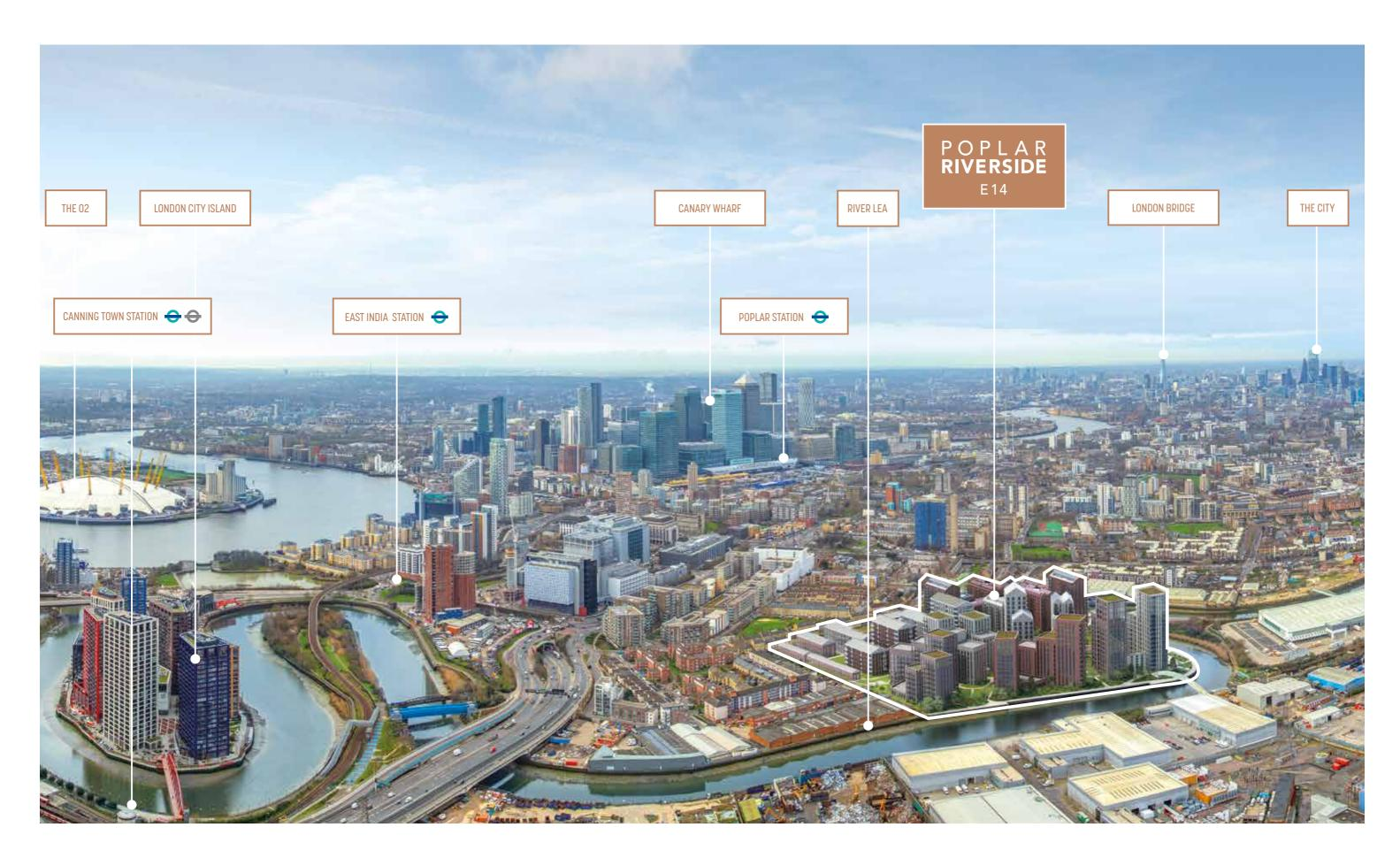
11th floor balcony view at Calico House



#### LOCATION

Perfectly located in Zone 2/3. By bicycle, Canning Town Underground station can be reached in 6 minutes, Canary Wharf in 12 minutes and Stratford in 16 minutes.














## **FIRST PHASE:**

### **CALICO HOUSE**

- 27 SUITES
- 66 ONE BEDROOMS
- 63 TWO BEDROOMS





Poplar Riverside occupies 20 acres and will provide 2,800 new homes, a new school, a new park, as well as a gym, a crèche, shops, restaurants and cafes all set to become a new and vibrant neighbourhood within Zone 2/3.

With over half the development dedicated to green space, the transformation will provide a 2.5-acre public park with an adventure and nature playground for children to explore alongside a 500m riverside walkway.

A beautiful collection of contemporary homes, some with fantastic views overlooking the river.















The 16,000 sq ft stunning residentsonly Riverside Club has been designed by Bergman Interiors, and includes a large co-working suite with open plan spaces, bookable meeting rooms, a bar, as well as private outdoor terrace, a lobby-style Great Room, private cinema and games room. The first floor Riverside Spa features a stunning 20m pool, vitality pool, salt inhalation and steam rooms with wide views of the River Lea.




- 24hr concierge
- 20m swimming pool and vitality pool
- Spa including sauna, steam and salt inhalation room
- Experience Shower
- Changing rooms
- Cinema room
- Games room and Card room



- Private meeting rooms
- The Great Room
- The Workspace both shared and private booths for meetings, more formal appointments can be held in the bookable meeting rooms
- Residents' Den Loung
- Private call booth







Poplar Riverside will create 90,000 sq ft of new commercial space designated for established retailers, a new Sainsbury's food store, cafés, riverside pub, restaurants, start-ups and entrepreneurs to help provide growth to the local area. Including, Shelduck Square, a 10,000 sq ft public square will serve as a fantastic space for community events.

Poplar Riverside celebrates everything East London has to offer with landscape at its heart.

The Green Link runs the length of Poplar Riverside and features over 6,000 sq ft of planting. As well as also connecting the park, square and gardens, it provides beautiful green frontage for the on-site cafés and restaurants.





#### THE DEVELOPER

St William is a joint venture between the Berkeley Group and National Grid. Our vision is to develop sites that have been closed to the public for decades and reconnect them to the community.

We want the places built by St William to be renowned for the quality of their landscape and the open space. The term 'landscape' comes from two words meaning 'to shape a place where people belong'.

The idea that inspires our approach is the space between buildings where you can create a community and somewhere that is sociable, sustainable and safe.

Backed by the strength and expertise of National Grid and the Berkeley Group, St William will regenerate sites at the heart of communities across London and the South of England, creating homes for people to enjoy.

LOCATION

Poplar, Leven Road, London

#### LOCAL AUTHORITY

London Borough of Tower Hamlets

#### TENURE

999 year lease from first completion (Q3/2023)

#### ARCHITECTS

Masterplan - JTP Architects Phase 1 - EPR Architects

#### LANDSCAPE ARCHITECTS LDA Design

#### **INTERIOR DESIGN**

MAKE - Interior apartments Bergman Interiors - Resident facilities and concierge

#### WARRANTY

2 years under St William and 10 year NHBC warranty

#### COMPLETION

Phase 1 - First Release 156 Private Homes Calico House Block C2: Jul 23 – Jan 24 Block C1: Feb 24 – Aug 24

#### PARKING

In line with Tower Hamlet's net zero carbon commitments, we are providing a limited number of parking spaces for private users to rent for a maximum of 12 months, subject to availability. Please speak to a sales consultant to find out more.

#### **GROUND RENT**

For all reservations from 30th June 2022, in line with government guidelines, a peppercorn ground rent will be applicable to all apartments.

#### SERVICE CHARGE

Service charge is estimated at £3.87 - £4.38 per sq ft per annum

#### COUNCIL TAX

Tower Hamlets Over \*f320k = f3,039.96 per annum Information to be taken from Council Tax Guide 2022-2023

#### **TERMS OF PAYMENT**

£2,500 reservation fee (pounds sterling) will be required at the point of reservation

- 10% deposit (minus the reservation fee) is due upon exchange of contracts
- Further 10% advance payment of the contracted price is payable 12 months after exchange
- Further 80% advance payment of the contracted price is payable upon legal completion

#### SOLICITORS

Veale Wasbrough Vizards LLP Narrow Quay House, Narrow Quay, Bristol BS1 4QA DX 7831 Bristol Tel: 0117 925 2020 Fax: 0117 925 2025

#### PHONE: 020 3326 2617 EMAIL: SALES.POPLARRIVERSIDE@STWILLIAM.CO.UK





St William Designed for life

Disclaimer: Please be aware that these details are intended to give a general indication of properties available and should be used as a guide only. The company reserves the right to alter these details at any time. The contents herein shall not form any part of any contract or be a representation including such contract. These properties are offered subject to availability. Applicants are advised to contact the sales office or the appointed agents to ascertain the availability of any particular type of property so as to avoid a furtiless journey. The property areas are provided as gross internal areas under the RICS measuring practice 4th edition recommendation. Applicants are advised to contact Poplar Riverside to ascertain the availability of any particular property. Your attention is drawn to the fact that in rare circumstances it may not be possible to obtain the exact products or materials referred to in the specification. St William Homes LLP reserves the right to alter, amend or update the specification, which may include changes in the colour, material or brand specified. In such cases, a similar alternative will be provided. St William Homes LLP reserves the these changes as required. A number of choices and options are available to personalize your home. Choices and options are subject to timeframes, availability and change. Computer generated images of Poplar Riverside are indicative only. Maps are for illustration purposes only and not to scale. Travel times taken from Google.co.uk/maps, fl.gov.uk and nationalrail.co.uk. Prices and details correct at time of going to press June 2022.