# OAKHILL OUSE GILLESP

#### OAKHILL

# **OAKHILL**

AN EXCLUSIVE
PARKLAND ESTATE

Tucked away in the heart of the countryside, Oakhill in Hildenborough is one of Kent's best-kept secrets.

Enter the gated estate to discover an exquisite collection of 1, 2 & 3 bedroom apartments and 3, 4 & 5 bedroom houses. They are set in 30 acres of beautiful parkland, surrounding the original 19th-century Oakhill House, which has now been converted into six exclusive apartments. Explore the private Residents' Club with its cinema, gym, BBQ area, padel court and a spacious co-working space. With every step, a new view of the Kentish countryside unfolds.

The 30-acre parkland estate has a grand history. It's been at the heart of Hildenborough village life since its foundation in 1804. Today, Oakhill continues this legacy by returning the Grade II listed Oakhill House to its original residential use, converting existing buildings into elegant apartments, and building new homes inspired by the traditional English style.

Explore further afield and you will discover the vibrant market town of Tonbridge with its medieval castle; wonderful gardens and country walks in the Kentish wilderness; and excellent primary, secondary, private and grammar schools.

The enchanting towns of Sevenoaks and Royal Tunbridge Wells are just 6 and 9 miles away\*, respectively. There, you will find impressive stately homes and Georgian architecture, as well as a selection of galleries, theatres, and Michelin-starred restaurants.


With trains to London Bridge in just 32 minutes\*\* from Hildenborough, Oakhill combines the best of contemporary living with a rural escape in the Garden of England.

- 1 -

<sup>\*</sup>Source: Google maps \*\*Travel time is approximate only. Source: Trainline.com.



- 3 -









### ARTFUL LIVING

Where every day is the grand reveal.

Oakhill interiors have been designed to impress, again and again.



- 8 -



- 10 -

# YOUR PRIVATE VIEW

From the secluded woodlands to the Kentish countryside beyond, the natural world is front of stage at Gillespie House.

It's an evolving theatre of changing seasons, flourishing wildlife, and blossoming landscape. Step out of your home into carefully tended grounds and an expansive country park.



Computer generated map of Oakhill. Indicative only.

- 12 -

# ONE BEDROOM APARTMENT

#### APARTMENT 96

FLOOR: GROUND

TOTAL AREA: 56.3 SQ M 606 SQ FT

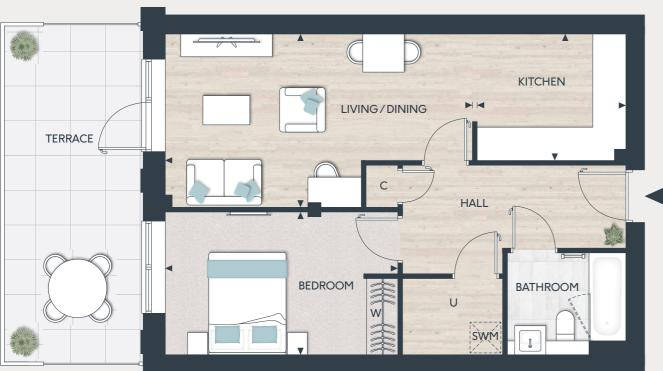
# ONE BEDROOM APARTMENT

#### APARTMENT 99

FLOOR: GROUND

TOTAL AREA: 57.0 SQ M 613 SQ FT



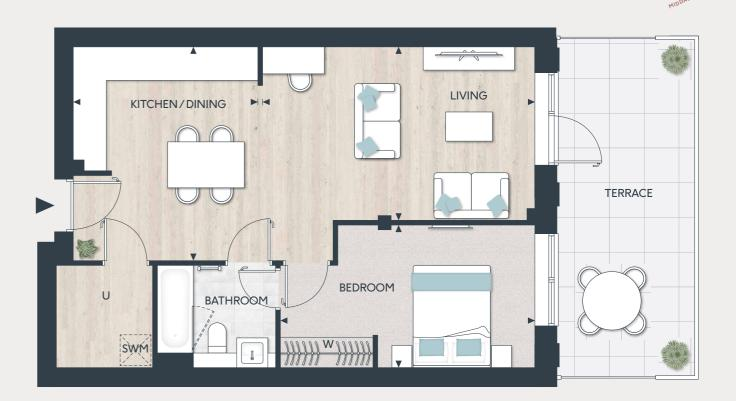




KITCHEN 2.90M X 2.45M 9'6" X 8'0" LIVING/DINING 5.99M X 3.37M 19'8" X 11'1" BEDROOM 4.54M X 2.79M 14'11" X 9'2" TERRACE 17.8 SQ M 191 SQ FT

■ Measurement Points SW Space for Wardrobe Utility Cupboard W Wardrobe C Cupboard

SWM Space for Washing Machine



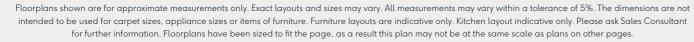


KITCHEN/DINING 3.60M X 4.14M 11' 10" X 13' 7" LIVING 5.30M X 3.37M 17' 5" X 11' 1" BEDROOM 4.96M X 2.78M 16' 3" X 9' 2" TERRACE 17.8 SQ M 191 SQ FT

#### KEY

■ Measurement Points W Wardrobe

SW Space for Wardrobe U Utility Cupboard Cupboard SWM Space for Washing Machine



# ONE BEDROOM APARTMENT

#### APARTMENT 110

FLOOR: FIRST

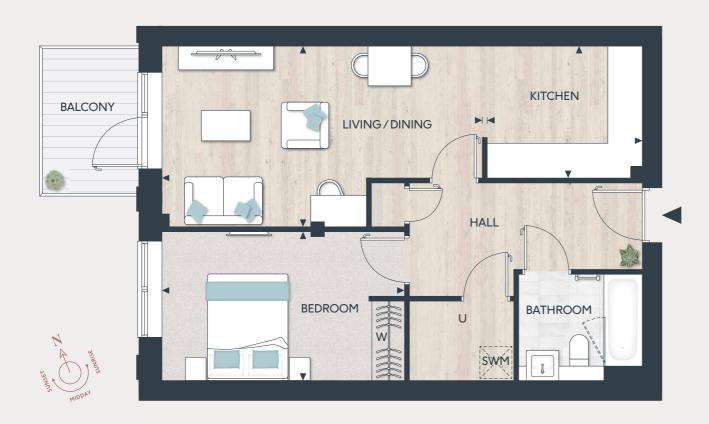
TOTAL AREA: 56.3 SQ M 606 SQ FT

# ONE BEDROOM APARTMENT

#### APARTMENT 113

FLOOR: FIRST

TOTAL AREA: 57.0 SQ M 613 SQ FT





KITCHEN 2.90M X 2.45M 9'6" X 8'0" LIVING/DINING 5.99M X 3.37M 19'8" X 11'1" BEDROOM 4.54M X 2.79M 14'11" X 9'2" BALCONY 4.9 SQ M 52 SQ FT

■ Measurement Points W Wardrobe C Cupboard

SW Space for Wardrobe Utility Cupboard SWM Space for Washing Machine

SWM ( D) ( D) GILLESPIE HOUSE **◆ RESIDENTS' CLUB** 

BATHROOM

KITCHEN/DINING

KITCHEN/DINING 3.60M X 4.14M 11'10" X 13'7" LIVING 5.30M X 3.37M 17'5" X 11'1" BEDROOM 4.96M X 2.78M 16'3" X 9'2" BALCONY 4.9 SQ M 52 SQ FT

**BALCONY** 

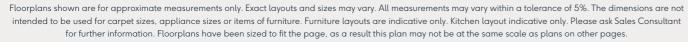
#### KEY

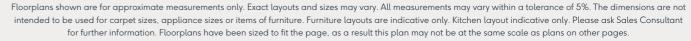
LIVING

**BEDROOM** 

■ Measurement Points W Wardrobe

SW Space for Wardrobe U Utility Cupboard Cupboard SWM Space for Washing Machine





# ONE BEDROOM SPECIFICATION

#### KITCHEN

- Flat panel cabinet doors in a matt lacquer finish
- Framed fluted glass wall cabinets above (or near) to sink
- Soft-close cabinet doors and drawers
- Handles to base and tall cabinets
- 20mm Silestone worktops
- Feature Silestone step detail to hob run, including concealed ledge for condiments, and glass splashback above. Glass splashback and/or Silestone upstand to remaining areas
- LED strip lighting to underside of wall cabinets
- Undermount sink with stylish matt black mixer tap
- Integrated waste separation recycling bins
- Siemens built-in single oven
- Siemens built-in microwave oven with hot air
- Siemens 4-zone induction hob
- Elica concealed extractor above induction hob
- Bosch fully integrated dishwasher
- Built-in fridge freezer

#### UTILITY CUPBOARD

• Space and plumbing for washing machine or washer dryer

#### BATHROOM

- Bespoke cabinetry to bathroom including:
- Wall mounted mirrors with feature framing and contemporary wall lights to washbasin wall
- Drawer unit(s) with soft-closing function below washbasin(s)
- Bath panel with removable front fascia and feature groove detail
- Silestone vanity top
- Roca over countertop washbasin(s)
- Luxury steel bath with glass screen, bath filler waste and overflow, and slide rail shower kit
- Stylish brushed brass brassware including:
- Single lever basin mixer(s)
- Concealed thermostatic bath/shower valves
- Robe hooks
- Paper holder
- Dual flush WC with concealed cistern, soft-close seat and cover
- Heated brushed brass towel radiator
- Contemporary floor tiles
- Full height wall tiling to shower enclosure and walls above bath. Bespoke cabinetry to washbasin and WC wall.
   Tiled skirting and paint finish to remaining walls





#### INTERIOR FINISHES

- White painted 1 panel internal doors with feature groove detail
- Stylish satin nickel lever handles
- White painted skirting boards and architraves with stepped chamfer profile
- Wire shelving system to linen cupboard (where possible)
- Amtico wood-effect vinyl flooring laid in stripwood pattern, to all areas except bedroom, bathroom and ensuite
- Luxury carpet fitted to bedroom
- Bespoke fitted wardrobes with full height hinged doors to bedroom
   Internal fittings to include shelf, hanging rail and mirror to inside of hinged door. LED strip light installed to underside of shelf

#### HOME ENTERTAINMENT

- Television point with wiring for Sky Q (subject to future purchaser subscription) provided to living area and bedroom
- Telephone point provided to hall cupboard and living area
- Openreach fibre optic broadband connectivity is available in every property, with convenient data points around the apartment

#### ELECTRICAL & LIGHTING

- LED downlights to hallway, kitchen, living/dining area, WC, bathroom and ensuite
- Pendant lights to bedroom
- Dimmer switch to living/dining area
- Main 'on/off' light switch adjacent to front door
- 2-way light switch to bedroom
- Stainless steel sockets above kitchen worktops
- USB socket to kitchen, living area, bedroom
- Shaver socket to bathroom and ensuite

#### HEATING & HOT WATER

- Electric heating and hot water system
- Mechanical ventilation system

#### EXTERNAL

Allocated parking space(s)

#### COMMUNAL AREAS

- Lift access to all floors
- Cycle storage
- Bin storage

#### SECURITY & PEACE OF MIND

- 10-year Premier guarantee
- Mains fed smoke/heat detectors
- Door guard and spy hole to apartment entrance door
- Video entry system linked to main entrance doors
- 2-year Berkeley warranty with our dedicated customer service team

# T W O B E D R O O M A P A R T M E N T

#### APARTMENT 95

FLOOR: GROUND

TOTAL AREA: 76.2 SQ M 820 SQ FT





 KITCHEN
 2.06M X 4.29M

 LIVING/DINING
 4.89M X 3.78M

 BEDROOM 1
 2.75M X 4.86M

 BEDROOM 2
 2.65M X 4.28M

 TERRACE
 27.8 SQ M

#### KEY

✓ ► Measurement Points
 W Wardrobe
 C Cupboard
 SW Space for Wardrobe
 U Utility Cupboard
 SWM Space for Washing Machine

6'9" X 14'1"

16'0" X 12'5"

9'0" X 15'11"

8'8" X 14'1"

299 SQ FT

#### APARTMENT 97

FLOOR: GROUND

TOTAL AREA: 64.9 SQ M 698 SQ FT

# T W O B E D R O O M APARTMENT

#### APARTMENT 98

FLOOR: GROUND

TOTAL AREA: 77.2 SQ M 830.6 SQ FT







KITCHEN/LIVING/DINING BEDROOM 1

BEDROOM 2 2.94M X 2.76M TERRACE 39.2 SQ M

■ Measurement Points Wardrobe

C Cupboard

SW Space for Wardrobe Utility Cupboard

13'6" X 18'0"

16'11" X 9'0"

9'8" X 9'1"

421 SQ FT

SWM Space for Washing Machine

4.11M X 5.50M

5.15M X 2.74M

Floorplans shown are for approximate measurements only. Exact layouts and sizes may vary. All measurements may vary within a tolerance of 5%. The dimensions are not intended to be used for carpet sizes, appliance sizes or items of furniture. Furniture layouts are indicative only. Kitchen layout indicative only. Please ask Sales Consultant for further information. Floorplans have been sized to fit the page, as a result this plan may not be at the same scale as plans on other pages.





KITCHEN/LIVING/DINING BEDROOM 1

BEDROOM 2 TERRACE

6.28M X 4.89M 20' 7" X 16'1" 4.65M X 2.74M 15' 5" X 9'0" 4.65M X 2.76M 15' 5" X 9'2"

35.8 SQ M

KEY

■ Measurement Points

Wardrobe

SW Space for Wardrobe U Utility Cupboard SWM Space for Washing Machine

385.3 SQ FT

#### APARTMENT 100

FLOOR: GROUND

TOTAL AREA: 76.2 SQ M 820 SQ FT

# T W O B E D R O O M APARTMENT

#### APARTMENT 109

FLOOR: FIRST

TOTAL AREA: 76.2 SQ M 820 SQ FT





KITCHEN 2.06M X 4.29M 6'9" X 14'1" LIVING/DINING 4.89M X 3.78M 16'0" X 12'5" BEDROOM 1 2.75M X 4.86M 9'0" X 15'11" 2.65M X 4.28M BEDROOM 2 8'8" X 14'1" TERRACE 28.1 SQ M 302 SQ FT

■ Measurement Points SW Space for Wardrobe Utility Cupboard W Wardrobe C Cupboard

SWM Space for Washing Machine

BEDROOM 2 BALCONY BEDROOM 1 DRESSING AREA HALL BATHROOM LIVING/DINING





KITCHEN 2.06M X 4.29M 6'9" X 14'1" LIVING/DINING 4.89M X 3.78M 16'0" X 12'5" BEDROOM 1 2.75M X 4.86M 9'0" X 15'11" BEDROOM 2 2.65M X 4.28M 8'8" X 14'1" **BALCONY** 5.5 SQ M 59 SQ FT

#### KEY

■ Measurement Points SW Space for Wardrobe U Utility Cupboard W Wardrobe C Cupboard SWM Space for Washing Machine

Floorplans shown are for approximate measurements only. Exact layouts and sizes may vary. All measurements may vary within a tolerance of 5%. The dimensions are not intended to be used for carpet sizes, appliance sizes or items of furniture. Furniture layouts are indicative only. Kitchen layout indicative only. Please ask Sales Consultant for further information. Floorplans have been sized to fit the page, as a result this plan may not be at the same scale as plans on other pages.

#### APARTMENT 111

FLOOR: FIRST

TOTAL AREA: 64.9 SQ M 698 SQ FT

# T W O B E D R O O M APARTMENT

#### APARTMENT 112

FLOOR: FIRST

TOTAL AREA: 77.2 SQ M 830.6 SQ FT





KITCHEN/LIVING/DINING	4.11M X 5.50M	13'6" X 18'0"
BEDROOM 1	5.15M X 2.74M	16'11" X 9'0"
BEDROOM 2	2.94M X 2.76M	9'8" X 9'1"
BALCONY 1	4.9 SQ M	52 SQ FT
BALCONY 2	5.5.50 M	59 SO FT

■ Measurement Points SW Space for Wardrobe Utility Cupboard W Wardrobe C Cupboard

SWM Space for Washing Machine

ENSUITE BATHROOM BALCONY 2 BEDROOM 1 HALL BEDROOM 2 SW KITCHEN/LIVING/DINING BALCONY1



KITCHEN/LIVING/DINING	6.28M X 4.89M	20' 7" X 16' 1"
BEDROOM 1	4.65M X 2.74M	15' 5" X 9' 0"
BEDROOM 2	4.65M X 2.76M	15' 5" X 9' 2"
BALCONY 1	5.5 SQ M	59 SQ FT
BALCONY 2	4.9 SQ M	52 SQ FT

<b>∢</b> ▶	Measurement Points	SW	Space for Wardrobe
W	Wardrobe	U	Utility Cupboard
_	Cuphoard	S/W/M	Space for Washing M

for Washing Machine

Floorplans shown are for approximate measurements only. Exact layouts and sizes may vary. All measurements may vary within a tolerance of 5%. The dimensions are not intended to be used for carpet sizes, appliance sizes or items of furniture. Furniture layouts are indicative only. Kitchen layout indicative only. Please ask Sales Consultant for further information. Floorplans have been sized to fit the page, as a result this plan may not be at the same scale as plans on other pages.

#### APARTMENT 114

FLOOR: FIRST

TOTAL AREA: 76.2 SQ M 820 SQ FT

# T W O B E D R O O M APARTMENT

#### APARTMENT 123

FLOOR: SECOND

TOTAL AREA: 75.9 SQ M 817 SQ FT





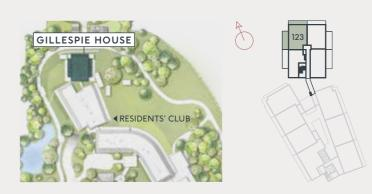
KITCHEN 2.06M X 4.29M 6'9" X 14'1" LIVING/DINING 4.89M X 3.78M 16'0" X 12'5" BEDROOM 1 2.75M X 4.86M 9'0" X 15'11" BEDROOM 2 2.65M X 4.28M 8'8" X 14'1" **BALCONY** 5.5 SQ M 59 SQ FT

■ Measurement Points SW Space for Wardrobe W Wardrobe Utility Cupboard C Cupboard

SWM Space for Washing Machine

TERRACE 2 KITCHEN/LIVING/DINING BATHROOM TERRACE 1 BEDROOM 1



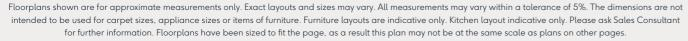


KITCHEN/LIVING/DINING 7.65M X 3.73M 25'1" X 12'3" BEDROOM 1 4.26M X 3.58M BEDROOM 2 4.26M X 2.82M 14'0" X 9'3" TERRACE 1 20.4 SQ M 219.5 SQ FT TERRACE 2 11.2 SQ M 120.5 SQ FT

#### KEY

■ Measurement Points W Wardrobe C Cupboard

SW Space for Wardrobe U Utility Cupboard SWM Space for Washing Machine



#### APARTMENT 124

FLOOR: SECOND

TOTAL AREA: 62.9 SQ M 677 SQ FT

# T W O B E D R O O M APARTMENT

#### **APARTMENT 125**

FLOOR: SECOND

TOTAL AREA: 75.5 SQ M 812 SQ FT





KITCHEN/LIVING/DINING 4.11M X 6.25M 13' 6" X 20' 6" BEDROOM 1 BEDROOM 2

3.55M X 3.16M 11' 8" X 10' 4" 2.80M X 2.43M 9' 2" X 8' 0" 21.0 SQ M 226 SQ FT

TERRACE

■ Measurement Points W Wardrobe

C Cupboard

SW Space for Wardrobe Utility Cupboard SWM Space for Washing Machine KITCHEN/LIVING TERRACE BEDROOM 2 BEDROOM1



KITCHEN/LIVING/DINING 6.30M X 3.79M 20'8" X 12'5" BEDROOM 1

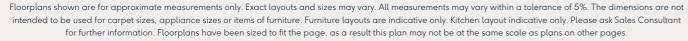
BEDROOM 2 2.94M X 4.32M 9'8" X 14'2" BALCONY 21.0 SQ M 226 SQ FT

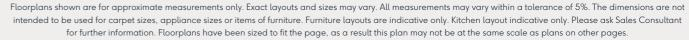
#### KEY

■ Measurement Points

W Wardrobe C Cupboard SW Space for Wardrobe U Utility Cupboard SWM Space for Washing Machine

3.90M X 3.70M 12'9" X 12'2"





# T W O B E D R O O M A P A R T M E N T

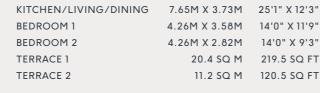
#### APARTMENT 126

FLOOR: SECOND

TOTAL AREA: 75.9 SQ M 817 SQ FT







#### KEY

 ◀►
 Measurement Points
 SW
 Space for Wardrobe

 W
 Wardrobe
 U
 Utility Cupboard

 C
 Cupboard
 SWM
 Space for Washing Machine

Floorplans shown are for approximate measurements only. Exact layouts and sizes may vary. All measurements may vary within a tolerance of 5%. The dimensions are not intended to be used for carpet sizes, appliance sizes or items of furniture. Furniture layouts are indicative only. Kitchen layout indicative only. Please ask Sales Consultant for further information. Floorplans have been sized to fit the page, as a result this plan may not be at the same scale as plans on other pages.

# T W O B E D R O O M S P E C I F I C A T I O N

#### KITCHEN

- Flat panel cabinet doors in a matt lacquer finish
- Framed fluted glass wall cabinets above (or near) to sink
- Soft-close cabinet doors and drawers
- Handles to base and tall cabinets
- 20mm Silestone worktops
- Feature Silestone step detail to hob run, including concealed ledge for condiments, and glass splashback above.
   Glass splashback and/or Silestone upstand to remaining areas
- LED strip lighting to underside of wall cabinets
- Undermount sink with stylish matt black mixer tap
- Integrated waste separation recycling bins
- Siemens built-in single oven
- Siemens built-in microwave oven with hot air
- Siemens 4-zone induction hob
- Elica concealed extractor above induction hob
- Bosch fully integrated dishwasher
- Built-in fridge freezer

#### UTILITY CUPBOARD

· Space and plumbing for washing machine or washer dryer

#### BATHROOM

- Bespoke cabinetry to bathroom including:
- Wall mounted mirrors with feature framing and contemporary wall lights to washbasin wall
- Drawer unit(s) with soft-closing function below washbasin(s)
- Bath panel with removable front fascia and feature groove detail
- Silestone vanity top
- Roca over countertop washbasin(s)
- Luxury steel bath with glass screen, bath filler waste and overflow, and slide rail shower kit
- Stylish brushed brass brassware including:
- Single lever basin mixer(s)
- Concealed thermostatic bath/shower valves
- Robe hooks
- Paper holder
- Dual flush WC with concealed cistern, soft-close seat and cover
- Heated brushed brass towel radiator
- Contemporary floor tiles
- Full height wall tiling to shower enclosure and walls above bath. Bespoke cabinetry to washbasin and WC wall. Tiled skirting and paint finish to remaining walls

#### **EN SUITE**

- Bespoke cabinetry to en suite including:
- Wall mounted mirrors with feature framing and contemporary wall lights to washbasin wall
- Drawer unit(s) with soft closing function below washbasin(s)
- Silestone vanity top
- Roca over countertop washbasin(s)
- Shower enclosure with ceiling mounted shower head and hand-held shower
- Stylish brushed brass brassware including:
- Single lever basin mixer(s)
- Concealed thermostatic bath/shower valves
- Robe hooks
- Robe HooksPaper holder
- Dual flush WC with concealed cistern, soft-close seat and cover
- Heated brushed brass towel radiator
- Contemporary floor tiles
- Full height wall tiling to shower enclosure and walls above bath.
   Bespoke cabinetry to washbasin and WC wall. Tiled skirting and paint finish to remaining walls



#### INTERIOR FINISHES

- White painted I panel internal doors with feature groove detail
- Stylish satin nickel lever handles
- White painted skirting boards and architraves with stepped chamfer profile
- Wire shelving system to linen cupboard (where possible)
- Amtico wood-effect vinyl flooring laid in stripwood pattern, to all areas except bedrooms, bathroom and ensuite
- Luxury carpet fitted to bedrooms
- Bespoke fitted wardrobes with full height hinged doors to bedroom 1. Internal fittings to include shelf, hanging rail and mirror to inside of hinged door. LED strip light installed to underside of shelf

#### HOME ENTERTAINMENT

- Television point with wiring for Sky Q (subject to future purchaser subscription) provided to living area and bedrooms
- Telephone point provided to hall cupboard and living area
- Openreach fibre optic broadband connectivity is available in every property, with convenient data points around the apartment

#### ELECTRICAL & LIGHTING

- LED downlights to hallway, kitchen, living/dining area, WC, bathroom and ensuite
- Pendant lights to bedrooms
- Dimmer switch to living/dining area
- Main 'on/off' light switch adjacent to front door
- 2-way light switch to bedroom 1
- Stainless steel sockets above kitchen worktops
- $\bullet~$  USB socket to kitchen, living area, bedrooms 1 and 2  $\,$
- Shaver socket to bathroom and ensuite

#### HEATING & HOT WATER

- Electric heating and hot water system
- Mechanical ventilation system

#### EXTERNAL

Allocated parking space(s)

#### COMMUNAL AREAS

- Lift access to all floors
- Cycle storage
- Bin storage

#### SECURITY & PEACE OF MIND

- 10-year Premier guarantee
- Mains fed smoke/heat detectors
- Door guard and spy hole to apartment entrance door
- Video entry system linked to main entrance doors
   voor Barkelov warranty with our dedicated.
- 2-year Berkeley warranty with our dedicated customer service team

- 30 -





Maps not to scale and show approximate positions only.

Oakhill, Sales and Marketing Suite Tonbridge Road, Hildenborough, Tonbridge TN11 9EW

For more information please visit our website or contact our sales team: oakhill-hildenborough.co.uk oakhill@berkeleygroup.co.uk

T: 01732 608603









The information in this document is indicative and is intended to act as a guide only as to the finished product. Accordingly, due to Berkeley Homes policy of continuous improvement, the finished product may vary from the information provided. It may not be possible to provide the exact materials as referred to in the brochure. In such cases a suitable alternative will be provided. Berkeley Homes reserves the right to make these changes as required. These particulars should not be relied upon as statements of fact or representations and applicants must satisfy themselves by inspection or otherwise as to their correctness. This information does not constitute a contract or warranty. The dimensions given on plans are subject to minor variations and are not intended to be used for carpet sizes, appliance sizes or items of furniture. Oakhill is a marketing name and will not necessarily form part of the approved postal address. Applicants are advised to contact Berkeley Homes to ascertain the availability of any particular property. E079/05CA/1124











