










STYLISH AND LUXURIOUS INTERIORS

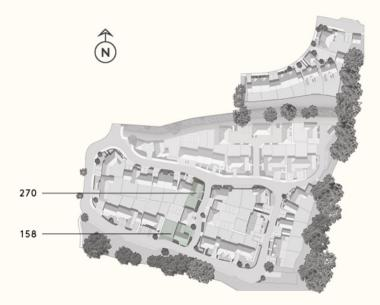


Photography indicative only.



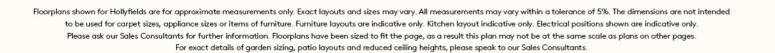
HOUSE NUMBERS 158 & 270

TOTAL AREA: 1,153.2 SQ FT / 107.14 SQ M



GROUND FLOOR

Living Room	3365mm x 5590mm	11' 0" x 18' 3"
Kitchen	2975mm x 2700mm	9' 7" x 8' 8"
Dining Area	2975mm x 2890mm	9'7" x 9' 4"
FIRST FLOOR		
Bedroom 1	3386mm x 2824mm	11' 1" x 9' 2"
Bedroom 2	3633mm x 2776mm	11' 9" x 9' 1"
Bedroom 3/Home Office	2954mm x 2713mm	9' 6'' x 8' 9"





FIRST FLOOR

SPECIFICATION

KITCHEN

- Matt finish cabinet doors in a choice of colours and profiles
- Soft-close cabinet doors and drawers
- Handles to base and tall cabinets
- 40mm laminate worktops
- Glass splashback behind hob with laminate upstands elsewhere
- Stainless steel, single bowl inset sink and stylish polished chrome mixer tap
- Integrated waste separation recycling bins
- Bosch built-in single oven
- Bosch compact oven with microwave
- Bosch 4-zone induction hob
- Siemens telescopic extractor
- Built-in fridge freezer
- Bosch fully integrated dishwasher
- Recessed LED strip lighting to underside of wall cabinets

UTILITY CUPBOARD

• Space and plumbing for washing machine/ washer dryer

WC

- Villeroy & Boch wall hung basin
- Vado single lever polished chrome basin mixer
- WC with soft-close seat cover and concealed cistern with dual flush
- Chrome paper holder
- Heated chrome towel radiator
- Laminate flooring with half height feature wall tiling to WC wall

BATHROOM

- Villeroy & Boch inset basin and basin waste
- Vado single lever polished chrome basin mixer
- Bespoke vanity unit with soft-close door
- Full height mirror behind basin with feature LED downlights
- WC with soft-close seat cover and concealed cistern with dual flush
- Luxury enamelled steel bath with glass screen and bath panel
- Thermostatic bath/shower controls
- Multi-function slide rail shower kit
- Chrome robe hook and paper holder
- Heated chrome towel radiator
- Stylish floor tiles
- Full height tiling to walls above bath. Half height tiling to sanitaryware wall. Tiled skirting and painted finish to remaining walls

BEDROOM 1 EN SUITE

- Mirrored wall cabinet with internal shelving and shaver socket
- Feature cantilever shelf for washbasin with Vado wall mounted basin mixer
- WC with soft-close seat cover and concealed cistern with dual flush
- Low profile shower tray and glass screen
- Thermostatic shower controls
- Multi-function slide rail shower kit
- Chrome robe hook and paper holder
- Heated chrome towel radiator
- Stylish floor tiles
- Full height tiling to walls in shower enclosure and sanitaryware walls. Feature wall tiling to recess behind basin. Tiled skirting and painted finish to remaining walls

INTERIOR FINISHES

- White painted solid core doors
- Chrome door furniture
- White painted skirting boards and architraves
- Wire shelving system to linen cupboard (where applicable)
- Contemporary wood effect laminate flooring to ground floor
- Luxury carpet fitted to stairs, bedrooms, landings and upper floor cupboards
- Bespoke fitted wardrobes to bedroom 1 with finger pull handles. Internal fittings include mirror to rear of door, hanging rail and shelf with LED strip lighting

HOME ENTERTAINMENT

- Wiring for Sky Q (subject to future purchaser subscription) to living room, dining area and bedrooms
- Television point provided to living room, dining area and bedrooms
- Telephone point provided to hall cupboard, living room and dining area
- BT high speed broadband connectivity[^] is available in every property, with convenient data points around the house

ELECTRICAL & LIGHTING

- LED downlights to hallway, kitchen, cloakroom, landings, bathroom and en suite
- Pendant lights to bedrooms, living room and dining area
- Main 'on/off' light switch adjacent to front door
- 2-way light switch to bedroom 1
- Dimmer switch to living room
- Chrome switch plates and sockets at high level, white sockets at low level
- USB socket to kitchen, living room and bedroom 1
- Shaver socket to bathroom and en suite

HEATING & HOT WATER

- Gas boiler central heating and hot water system
- Mechanical ventilation system

EXTERNAL

- Allocated parking space(s)
- Landscaped front gardens
- Patio area and turfed rear garden
- External power point and tap to rear gardens

SECURITY & PEACE OF MIND

- 10-year Premier guarantee
- Mains fed smoke/heat/CO detectors
- 2-year Berkeley Homes warranty with our dedicated customer service team

For the detailed specification, please contact our Sales Consultants. Your attention is drawn to the fact that it may not be possible to provide the branded products as referred to in the specification. In such cases, a similar alternative will be provided. A number of choices and options are available to personalise your home. Choices and colour options are subject to stage of construction and availability. Berkeley reserves the right to make these changes as required. "Subject to owner connection. Download speeds may vary.

rds and architraves en cupboard

CONTACT US

Berkeley Hollyfields Sales and Marketing Suite Hawkenbury Road Tunbridge Wells TN2 5BW For more information please visit our website or contact our Sales Team:

www.hollyfields-hawkenbury.co.uk hollyfields@berkeleygroup.co.uk

Open daily 10am – 6pm

T: 01892 886 991





Maps not to scale and show approximate positions only.











