

APARTMENTS & PENTHOUSES

P



Yours to discover

Imagine living in one of West London's best-connected locations – Hammersmith, with so much on your doorstep and so much more to come.


Handley & Matcham House in Sovereign Court are only a short walk from Hammersmith stations and close to many of London's most fashionable locations, including Kensington, Fulham and Chiswick.

Set amongst modern restaurants, bars and independent cafés, together with world-class shopping. Just down the road is some of London's best-loved green space. The iconic Hammersmith Bridge and the majestic River Thames are also nearby.

Theatre, cinema, dance and art venues are all on your doorstep, with the West End only a short tube ride away.

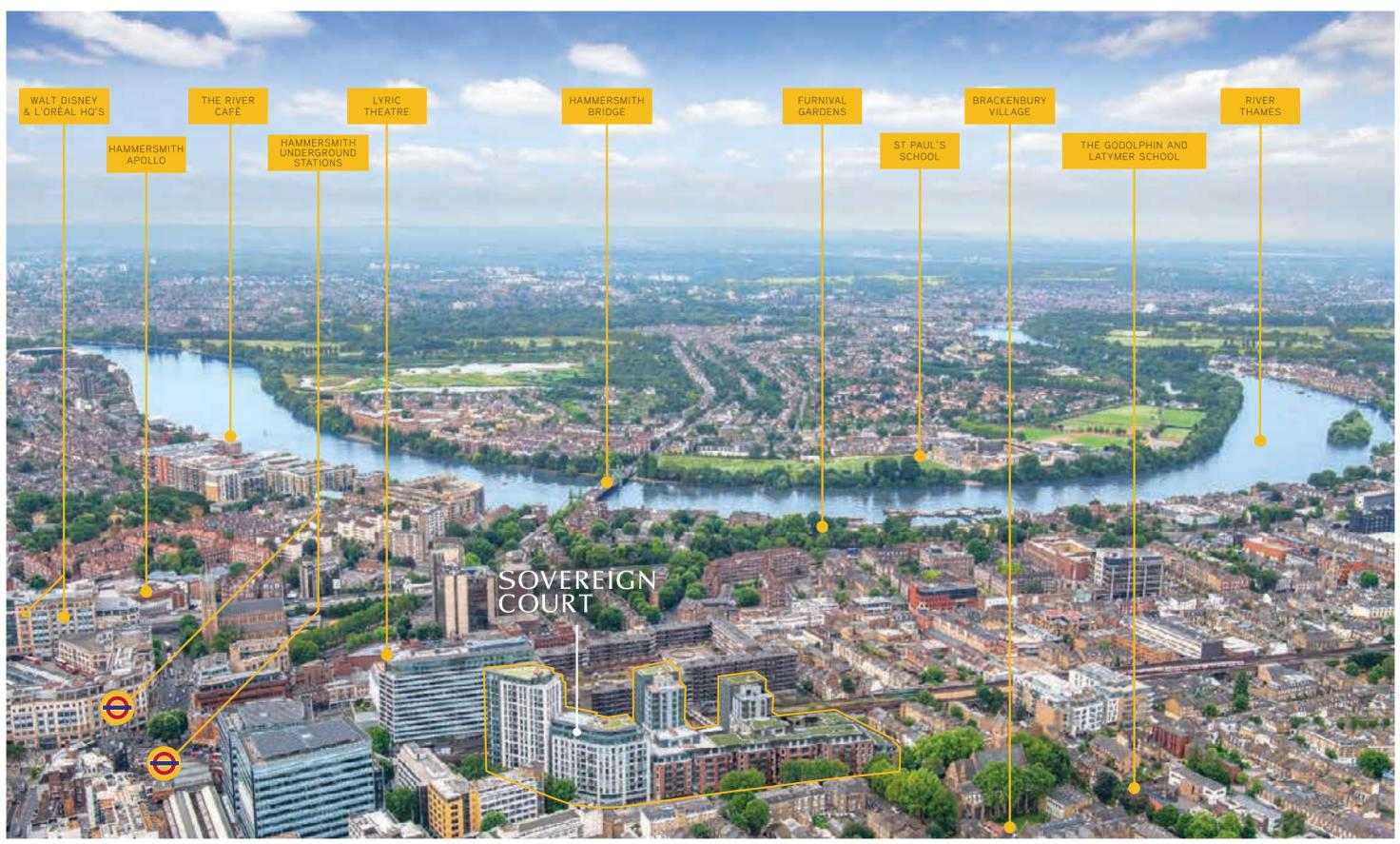
Discover the new homes at Sovereign Court.











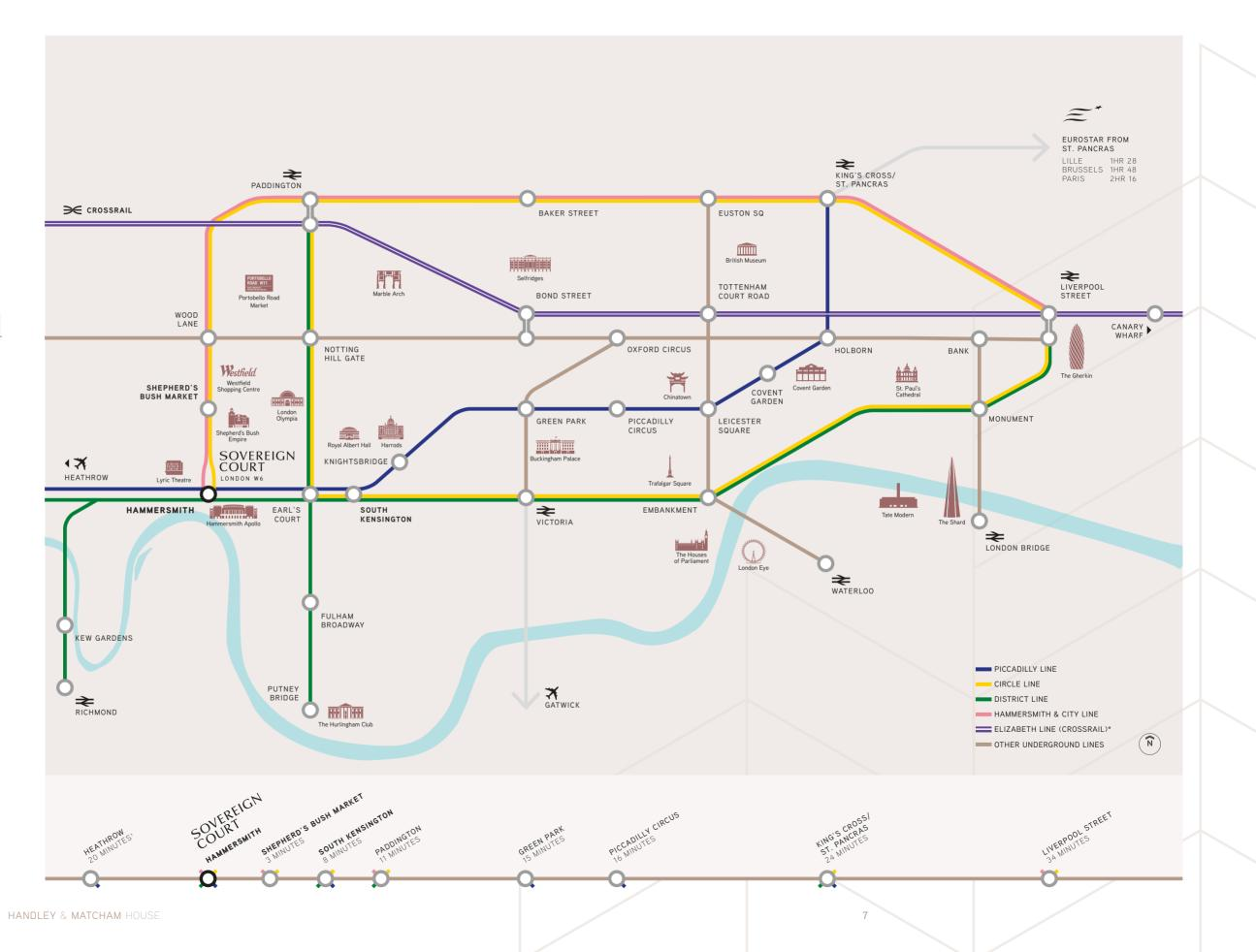
Computer generated image of the development is indicative and for illustrative purposes only.

well connected

Enjoy all the right connections.

Hammersmith is sensationally well served for transport, boasting not one, but two underground stations, serving four separate tube lines between them, and it's just eight minutes to South Kensington. Once open, you're only four short stops from Crossrail – and ultra-fast journeys east or west.

Plus there's easy access to the A4 and UK motorway network, with Heathrow Airport approximately 20 minutes away.



Map is for illustrative purposes only Underground travel times, source: www.tfl.gov.uk 2018 Eurostar travel times, source: www.eurostar.com 2018 *Crossrail expected to begin running services from 2021 *Drive time by road, source: www.maps.google.com 2018

take a stroll along the river








Relax and just go with the flow. Historic Hammersmith Bridge is only a short stroll away. Just upstream are several of London's best-known waterside pubs. Come April, find yourself a pleasant spot and watch the Boat Race, or take a relaxing stroll or jog up, down or across the River Thames to Barnes at any time of year.

wonderful green spaces

Space to breathe, freedom to explore. A short walk in almost any direction will take you to wonderful green spaces. Biggest and best known is Ravenscourt Park, which offers tennis, basketball, an all-weather pitch, a walled garden, two independent cafés and many acres of open space to explore. Or head north to Brook Green, which also has tennis courts, while Furnival Gardens has great river views. Close by are Kensington's Holland Park and the London Wetlands Centre in Barnes, not to mention Chiswick House and Gardens.









Retail, restaurants and the best of everything. Discover a

neighbourhood that's fantastic for fashionistas and foodies alike. As well as any number of delis, florists, boutiques and independent stores, there are two shopping centres on your doorstep, including Kings Mall, with over 40 shops, restaurants and cafés. Enjoy a casual meal at Bill's or fine Italian dining at the River Café, or simply sip a latte at one of the many speciality coffee shops.





fantastic for fashionistas and foodies alike

first class education

First class in education. Whether primary or secondary, there are many, highly regarded, outstanding schools in the Borough, including excellent nurseries. There are also two of London's most prestigious private schools - The Godolphin & Latymer for girls and St Paul's for boys. Just down the road is the Kensington campus of Imperial College, while London's other world-leading universities and colleges are within easy reach.

G&L

Neighbouring Sovereign Court, The Godolphin & Latymer School provides an outstanding education for 780 girls. Offering an exciting range of intellectual, creative and physical challenges and opportunities, achieving excellent examination results.

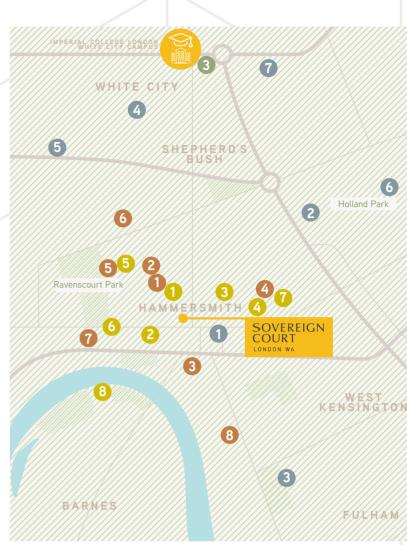
Imperial College London

Renowned Imperial College London is ranked 8th in the world in the QS World University Rankings® 2019. Imperial College is a one-of-a-kind institution in the UK, focusing solely on science, engineering, medicine and business.

Imperial College London is also opening a new White City Campus in West London, bringing together world-class researchers, businesses and partners from academia to work.







PRIMARY SCHOOLS

- 1 West London Free School OUTSTANDING
- 2 Earl's Court Free School Primary OUTSTANDING
- **3** St Paul's Primary School OUTSTANDING
- 4 Larmenier & Sacred Heart Catholic School OUTSTANDING
- 5 John Betts Primary School OUTSTANDING
- OUTSTANDING
- **7** St Peter's Primary School OUTSTANDING
- 8 Melcombe Primary School OUTSTANDING

SECONDARY SCHOOLS

- 1 Sacred Heart High School OUTSTANDING
- 2 The Cardinal Vaughan Memorial 2 TLG West London School outstanding
- 3 Fulham Cross Girls' School OUTSTANDING
- 4 Jack Tizard School OUTSTANDING
- 5 Queensmill School OUTSTANDING
- 6 Brackenbury Primary School 6 Holland Park School OUTSTANDING
 - OUTSTANDING
 - 8 The London Oratory School OUTSTANDING

Kensington Gardens

KENSINGTON

EARL/S/COUR

8

BANSMATER



PRIVATE SCHOOLS

- 1 The Godolphin & Latymer School
- 3 Bute House Preparatory School
- 4 St Paul's Girls' School
- 5 Dalling House Mandarin Immersion School
- 6 Le Hérisson School
- **7** Kensington Aldridge Academy **7** Ecole Française de Londres Jacques Prévert
 - 8 St Paul's School

UNIVERSITIES

1 Imperial College London, SW7

CHELSEA

- 2 Royal College of Art, SW7
- **3** Imperial College London, W10 NEW WHITE CITY CAMPUS
- **4** University of Westminster, W1B*
- **5** Chelsea College of Arts, SW1P*
- 6 University College London, WC1*
- 7 London School of Economics, WC2*
- 8 King's College London, WC2*

Ofsted source: www.compare-school-performance.service.gov.uk *Not visible on map. Map not to scale.

an established and fast-expanding media and technology destination

The media and tech hub of West London. Hammersmith & Fulham is an established, fast-expanding media and technology destination, with an ongoing £8 billion, ten-year regeneration of the wider White City area. This includes the Television Centre, which will form a unique new tech, creative and academic hub in itself. Several blue chip businesses already have their headquarters in Hammersmith, including Virgin, L'Oréal, GE, Walt Disney and Sony, while Heathrow, the world's busiest airport, is also within easy reach.





Westfield, just two stops away







Westfield, the destination for choice. Just two stops away is Westfield, the largest shopping centre and entertainment complex in all Europe. With the recent new expansion, there are over 300 shops and 60 places to eat and drink, together with 20 state-of-the-art cinema screens, all under one roof. One of London's premier destinations, it offers everything from affordable fashion and retail to international luxury brands, including Louis Vuitton, Jimmy Choo, Gucci, Tiffany & Co and Burberry.

SHEPHERD'S BUSH MARKET



A gateway to all the capital has to offer. South Kensington is just eight minutes by tube, while a few stops more will take you to the heart of the West End. Today, London is acknowledged by many as the most cosmopolitan and exciting city on the planet. Look all around to see any number of cultural and historic landmarks, take a cruise on the river or go on the London Eye – the choice is yours.





one of the world's most exciting cities













where modern urban interiors meet timeless elegance


川餐







private landscaped courtyard gardens to relax and unwind




the apartments

modern urban interiors meet timeless elegance

1 Balcony or terrace to all apartments 2 Floor-to-ceiling balcony doors and windows^{*} 3 Comfort cooling^{**} 4 Timber effect flooring to living room, kitchen and hallway 5 Bespoke, fully integrated kitchen

*Where applicable. **The comfort cooling system is designed to provide an ambient temperature within the apartment for the majority of external temperatures. This may not be achieved in extreme temperature conditions. Your attention is drawn to the fact that it may not be possible to provide the branded products as referred to in the specification. In such cases, a similar alternative will be provided. St George reserves the right to make these changes as required.


LIVING AREAS



1 Bespoke fitted kitchen with feature shelving^{*} 2 Composite stone worktop^{**} 3 Herringbone tiled splashback 4 Integrated Bosch touch control electric induction hob 5 Integrated Bosch dishwasher 6 Integrated Bosch microwave 7 Integrated Bosch oven 8 Integrated Bosch fridge/freezer 9 Comfort cooling^{***} 10 Timber effect floor to living room, kitchen and hallway

*Subject to design. **Marble and composite stone are natural products and therefore materials used are subject to natural variations. ***The comfort cooling system is designed to provide an ambient temperature within the apartment for the majority of external temperatures. This may not be achieved in extreme temperature conditions. Your attention is drawn to the fact that it may not be possible to provide the branded products as referred to in the specification. In such cases, a similar alternative will be provided. St George reserves the right to make these changes as required.


KITCHEN



1 Wardrobe area to master bedroom^{*} 2 Ensuite shower room 3 Fitted carpet 4 Floor-to-ceiling balcony doors and windows** 5 Comfort cooling***

*3 bedroom homes have a further wardrobe to bedroom 2. **Where applicable. ***The comfort cooling system is designed to provide an ambient temperature within the apartment for the majority of external temperatures. This may not be achieved in extreme temperature conditions. Your attention is drawn to the fact that it may not be possible to provide the branded products as referred to in the specification. In such cases, a similar alternative will be provided. St George reserves the right to make these changes as required.

BEDROOM



*Marble and composite stone are natural products and are therefore subject to natural variations.**Not visible on computer generated image. Your attention is drawn to the fact that it may not be possible to provide the branded products as referred to in the specification. In such cases, a similar alternative will be provided. St George reserves the right to make these changes as required.



ENSUITE & BATHROOM

1 Vado graphite black tap, showerhead and control 2 Matt black framed glass shower screen 3 Villeroy & Boch WC with soft closing seat 4 Bespoke vanity unit with integrated mirror, storage and shaver socket **5** Feature vanity unit, with Villeroy & Boch basin and composite stone top* 6 Ceramic wall tiling 7 Black electric heated towel rail** 8 Robe hooks**



the elite apartments

geometric designs deliver a cool, urban ambience

1 Balcony or terrace to all apartments 2 Floor-to-ceiling balcony doors and windows^{*} 3 Comfort cooling^{**} 4 Timber effect floor to living room, kitchen and hallway 5 Bespoke fitted kitchen with integrated appliances

*Where applicable. **The comfort cooling system is designed to provide an ambient temperature within the apartment for the majority of external temperatures. This may not be achieved in extreme temperature conditions. Your attention is drawn to the fact that it may not be possible to provide the branded products as referred to in the specification. In such cases, a similar alternative will be provided. St George reserves the right to make these changes as required.


LIVING AREAS



1 Bespoke fitted kitchen with feature shelving* 2 Marble effect composite stone worktop and splashback** 3 Integrated wine cooler* 4 Integrated Siemens touch control electric induction hob 5 Integrated Siemens dishwasher 6 Integrated Siemens microwave 7 Integrated Siemens oven 8 Integrated Siemens fridge/freezer 9 Comfort cooling^{***} 10 Timber effect floor to living room, kitchen and hallway

*Subject to design. **Marble and composite stone are natural products and therefore materials used are subject to natural variations. ***The comfort cooling system is designed to provide an ambient tem perature within the apartment for the majority of external temperatures. This may not be achieved in extreme temperature conditions. Your attention is drawn to the fact that it may not be possible to provide the branded products as referred to in the specification. In such cases, a similar alternative will be provided. St George reserves the right to make these changes as required.


KITCHEN



1 Wardrobe area to master bedroom^{*} 2 Ensuite shower room 3 Fitted carpet 4 Floor-to-ceiling balcony doors and windows** 5 Comfort cooling***

*2 and 3 bedroom homes have a further wardrobe to bedroom 2. **Where applicable. ***The comfort cooling system is designed to provide an ambient temperature within the apartment for the majority of external temperatures. This may not be achieved in externe temperature conditions. Your attention is drawn to the fact that it may not be possible to provide the branded products as referred to in the specification. In such cases, a similar alternative will be provided. St George reserves the right to make these changes as required.

BEDROOM



*Marble and composite stone are natural products and are therefore subject to natural variations.**Not visible on computer generated image. Your attention is drawn to the fact that it may not be possible to provide the branded products as referred to in the specification. In such cases, a similar alternative will be provided. St George reserves the right to make these changes as required.



ENSUITE & BATHROOM

1 Feature tiled wall 2 Vado graphite black tap, showerhead and control 3 Matt black framed glass shower screen 4 Villeroy & Boch WC with soft closing seat **5** Bespoke vanity unit with integrated mirror, storage and shaver socket 6 Feature vanity unit, with Villeroy & Boch basin and composite stone top* 7 Ceramic wall tiling throughout 8 Tiled flooring 9 Black electric heated towel rail** 10 Robe hooks**




the premier apartments

contemporary urban interiors with clean, textured lines

1 Balcony or terrace to all apartments 2 Floor-to-ceiling balcony doors and windows 3 Comfort cooling* 4 Herringbone engineered timber floor to living room, kitchen and hallway 5 Bespoke fitted kitchen with integrated appliances

*Where applicable. **The comfort cooling system is designed to provide an ambient temperature within the apartment for the majority of external temperatures. This may not be achieved in extreme temperature conditions. Your attention is drawn to the fact that it may not be possible to provide the branded products as referred to in the specification. In such cases, a similar alternative will be provided. St George reserves the right to make these changes as required.

LIVING AREAS




1 Bespoke fitted kitchen 2 Marble effect composite worktop and splashback* 3 Integrated wine cooler 4 Breakfast bar^{**} 5 Feature pendant lighting over breakfast bar 6 Integrated Miele touch control electric hob 7 Engineered herringbone timber floor 8 Boiling water tap 9 Integrated Miele microwave 10 Integrated Miele oven 11 Integrated Miele fridge/freezer 12 Comfort cooling*** 13 Feature shelving**** 14 Integrated Miele dishwasher****

*Marble and composite stone are natural products and are therefore subject to natural variations, **To select homes, as shown on floor plans. ***The comfort cooling system is designed to provide an ambient temperature within the apartment for the majority of external temperatures. This may not be achieved in extreme temperature conditions. ****Subject to design. *****Not visible on computer generated image. Your attention is drawn to the fact that it may not be possible to provide the branded products as referred to in the specification. In such cases, a similar alternative will be provided. St George reserves the right to make these changes as required.

HANDLEY & MATCHAM HOUSE

KITCHEN



1 Wardrobe area to master bedroom^{*} 2 Ensuite shower room 3 Fitted carpet 4 Floor-to-ceiling balcony doors and windows** 5 Comfort cooling***

*2 and 3 bedroom homes have a further wardrobe to bedroom 2 with drawer pack and integrated lighting. **Where applicable. ***The comfort cooling system is designed to provide an ambient temperature within the apartment for the majority of external temperatures. This may not be achieved in extreme temperature conditions. Your attention is drawn to the fact that it may not be possible to provide the branded products as referred to in the specification. In such cases, a similar alternative will be provided. SI George reserves the right to make these changes as required.

BEDROOM



1 Ceramic textured feature wall tiling 2 Vado graphite black tap, showerhead and control 3 Matt black framed glass shower screen 4 Coloured shower tray to complement floor tile **5** Villeroy & Boch WC with soft closing seat **6** Ceramic floor tiling with underfloor heating **7** Feature vanity unit, with Villeroy & Boch basin and composite stone top* 8 Bespoke vanity unit with integrated mirror, storage and shaver socket 9 Ceramic textured wall tiling throughout

*Marble and composite stone are natural products and are therefore subject to natural variations.**Not visible on computer generated image. Your attention is drawn to the fact that it may not be possible to provide the branded products as referred to in the specification. In such cases, a similar alternative will be provided. St George reserves the right to make these changes as required.



ENSUITE & BATHROOM

10 Black electric heated towel rail^{**} **11** Robe hooks^{**}

1, 2 & 3 bedroom apartments and penthouses



Introducing Handley House.


The Alliance Aeroplane Company – located in Hammersmith, assisted in the building of biplanes and triplanes for the de Havilland and Handley Page aircraft companies.

HANDLEY & MATCHAM HOUSE



Introducing Matcham House.

English architect Frank Matcham, one of the most prolific theatre architects of all time, designed the Lyric Theatre in Hammersmith, along with the design and construction of over 90 theatres.



a selection of homes at Sovereign Court





from 606 sq ft to 614 sq ft

The generous open-plan living, kitchen and dining area leads onto the balcony. The well-proportioned double bedroom features integrated wardrobes. The cupboard also provides plenty of useful storage.

a selection of homes at Sovereign Court

2 bedroom

from 848 sq ft to 1,071 sq ft

a selection of homes at Sovereign Court

from 1,228 sq ft to 1,799 sq ft




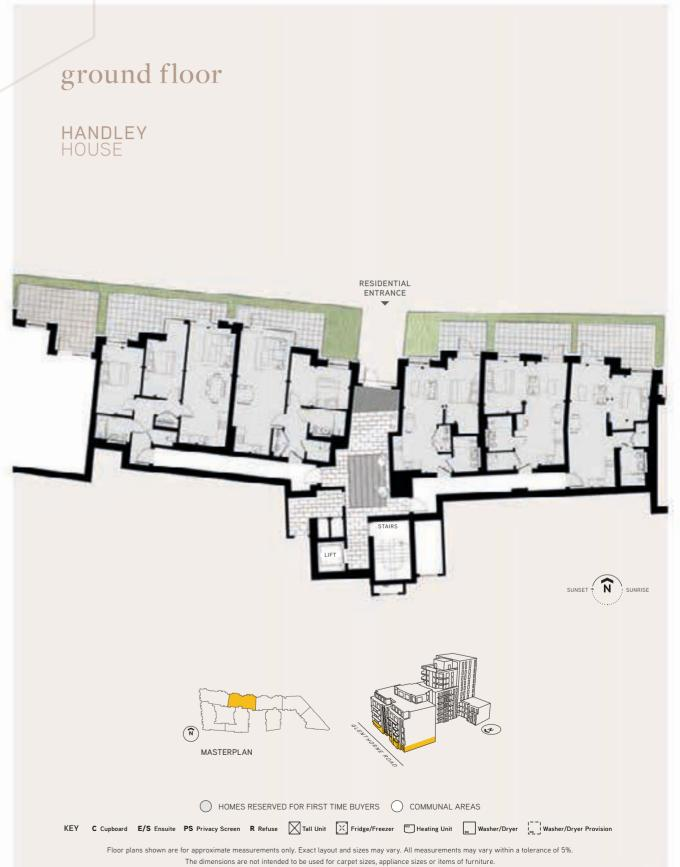
This two bedroom apartment features a well-designed kitchen and dining/ living area, which extends seamlessly through to the balcony. The large master bedroom features a fitted wardrobe area and ensuite, while the generous second bedroom looks out onto the balcony.



The exceptional scale and character of the three bedroom apartment is defined by the master bedroom, complete with walk-in wardrobe and ensuite bathroom. The second bedroom also has a fitted wardrobe and ensuite shower room. The extensive living space, with large kitchen area leads through to the dining and living areas before opening out onto the balcony with its Hammersmith vista.









first floor





TCHAM	
USE	E

N

APARTMENT 256: 2 BEDROOM	89.2 sq m	960 sq ft*	APARTMENT 262: 2 BEDROOM	84.8 sq m	913 sq ft*
Total Internal	83.9 sq m	903 sq ft	Total Internal	81.1 sq m	873 sq ft
Living/Dining/Kitchen	3.30m x 8.10m	10'10" x 26'7"	Living/Dining/Kitchen	8.36m x 3.45m	27'5" x 11'4"
Bedroom 1	2.91m x 4.85m	9'7" x 15'11"	Bedroom 1	4.01m x 2.74m	13'2" x 8'12"
Bedroom 2	2.75m x 4.40m	9'0" x 14'5"	Bedroom 2	3.70m x 2.75m	12'2" x 9'0"
Balcony	5.3 sq m	57 sq ft	Terrace	3.7 sq m	40 sq ft
APARTMENT 257: 2 BEDROOM	92.2 sq m	992 sq ft*	APARTMENT 270: 2 BEDROOM	89 sq m	958 sq ft*
Total Internal	86.9 sq m	935 sq ft	Total Internal	82.6 sq m	889 sq ft
Living/Dining/Kitchen	3.66m x 9.26m	12'0" x 30'5"	Living/Dining/Kitchen	8.56m x 3.30m	28'1" x 10'10"
Bedroom 1	2.95m x 3.61m	9'8" x 11'10"	Bedroom 1	3.22m x 3.04m	10'7" x 9'12"
Bedroom 2	2.75m x 4.85m	9'0" x 15'11"	Bedroom 2	3.86m x 2.88m	12'8" x 9'5"
Balcony	5.3 sq m	57 sq ft	Terrace	6.4 sq m	69 sq ft
APARTMENT 258: 2 BEDROOM	88 sq m	947 sq ft*			
Total Internal	82.1 sq m	884 sq ft			
Living/Dining/Kitchen	3.43m x 8.73m	11'3" x 28'8"			
Bedroom 1	2.99m x 3.38m	9'10" x 11'1"			
Bedroom 2	2.66m x 4.65m	8'9" x 15'3"			
Balcony	5.8 sq m	63 sq ft			
APARTMENT 259: 2 BEDROOM	86.1 sq m	927 sq ft*			
Total Internal	80.3 sq m	864 sq ft			
Living/Dining/Kitchen	3.49m x 7.49m	11'5" x 24'7"			
Bedroom 1	2.78m x 4.13m	9'1" x 13'7"			
Bedroom 2	2.81m x 4.14m	9'3" x 13'7"			
Balcony	5.8 sq m	63 sq ft			
APARTMENT 260: 1 BEDROOM	65.2 sq m	702 sq ft*			

Total Internal	56.3 sq m	606 sq ft
Living/Dining/Kitchen	3.34m x 7.63m	10'11" x 25'0"
Bedroom	3.66m x 3.00m	12'0" x 9'10"
Terrace	8.9 sq m	96 sq ft

APARTMENT 261: 2 BEDROOM	97.5 sq m	1,050 sq ft*
Total Internal	91.4 sq m	984 sq ft
Living/Dining/Kitchen	4.98m x 8.15m	16'4" x 26'9"
Bedroom 1	3.10m x 2.75m	10'2" x 9'0"
Bedroom 2	3.00m x 3.48m	9'10" x 11'5"
Terrace	6.2 sq m	66 sq ft



1 BEDROOM 2 BEDROOM HOMES RESERVED FOR FIRST TIME BUYERS COMMUNAL AREAS

KEY C Cupboard E/S Ensuite PS Privacy Screen R Refuse 🕅 Tall Unit 💢 Fridge/Freezer 🖱 Heating Unit 🔤 Washer/Dryer L

Floor plans shown are for approximate measurements only. Exact layout and sizes may vary. All measurements may vary within a tolerance of 5%. The dimensions are not intended to be used for carpet sizes, appliance sizes or items of furniture. *Total area includes apartment and outdoor space. Courtyard for indicative purposes only.



second floor





HOUSE		
APARTMENT 274: 2 BEDROOM	89.3 sq m	961 sq ft*
Total Internal	83.9 sq m	903 sq ft
Living/Dining/Kitchen	3.30m x 8.09m	10'10" x 26'7"
Bedroom 1	2.91m x 4.85m	9'7" x 15'11"
Bedroom 2	2.75m x 4.40m	9'0" x 14'5"
Balcony	5.4 sq m	58 sq ft
APARTMENT 275: 2 BEDROOM	92.3 sq m	993 sq ft*
Total Internal	86.9 sq m	935 sq ft
Living/Dining/Kitchen	3.66m x 9.26m	12'0" x 30'5"
Bedroom 1	2.95m x 3.61m	9'8" x 11'10'
Bedroom 2	2.75m x 4.85m	9'0" x 15'11"
Balcony	5.4 sq m	58 sq ft
APARTMENT 276: 2 BEDROOM	87.9 sq m	947 sq ft*
Total Internal	82.1 sq m	884 sq ft
Living/Dining/Kitchen	3.43m x 8.68m	11'3" x 28'6"
Bedroom 1	2.99m x 3.38m	9'10" x 11'1"
Bedroom 2	2.65m x 4.65m	8'8" x 15'3"
Balcony	5.8 sq m	63 sq ft
APARTMENT 277: 2 BEDROOM	86.1 sq m	927 sq ft*
Total Internal	80.3 sq m	864 sq ft
Living/Dining/Kitchen	3.48m x 7.49m	11′5″ x 24′7″
Bedroom 1	2.78m x 4.13m	9'1" x 13'7"
Bedroom 2	2.81m x 4.14m	9'3" x 13'7"
Balcony	5.8 sq m	63 sq ft
APARTMENT 278: 1 BEDROOM	62.9 sq m	677 sq ft*
Total Internal	56.3 sq m	606 sq ft
Living/Dining/Kitchen	3.34m x 7.63m	10'11" x 25'0"
Bedroom	3.66m x 3.00m	12'0" x 9'10"
Balcony	6.6 sq m	71 sq ft
APARTMENT 279: 2 BEDROOM	98.3 sq m	1,058 sq ft*
Total Internal	91.4 sq m	984 sq ft
Living/Dining/Kitchen	4.98m x 8.15m	16'4" x 26'9"
Bedroom 1	3.11m x 2.75m	10'2" x 9'0"
Bedroom 2	3.00m x 3.48m	9'10" x 11'5"
Balcony	6.9 sq m	74 sq ft
	62	E VIII



N

961 sq ft*	APARTMENT 280: 2 BEDROOM	88.5 sq m	953 sq ft*
903 sq ft	Total Internal	84.5 sq m	910 sq ft
10'10" x 26'7"	Living/Dining/Kitchen	8.36m x 3.45m	27'5" x 11'4"
9'7" x 15'11"	Bedroom 1	4.78m x 2.75m	15'8" x 9'0"
9'0" x 14'5"	Bedroom 2	4.01m x 2.74m	13'2" x 8'12"
58 sq ft	Balcony	4 sq m	43 sq ft
			0/7 /**
993 sq ft*	APARTMENT 288: 2 BEDROOM	88 sq m	947 sq ft*
993 sq ft* 935 sq ft	APARTMENT 288: 2 BEDROOM Total Internal	88 sq m 82.6 sq m	947 sq ft 889 sq ft
935 sq ft	Total Internal	82.6 sq m	889 sq ft
935 sq ft 12'0" x 30'5"	Total Internal Living/Dining/Kitchen	82.6 sq m 8.56m x 3.30m	889 sq ft 28'1" x 10'10"
935 sq ft 12'0" x 30'5" 9'8" x 11'10"	Total Internal Living/Dining/Kitchen Bedroom 1	82.6 sq m 8.56m x 3.30m 3.22m x 3.04m	889 sq ft 28'1" x 10'10" 10'7" x 9'12"

● 1 BEDROOM ● 2 BEDROOM ○ HOMES RESERVED FOR FIRST TIME BUYERS ○ COMMUNAL AREAS

KEY C Cupboard E/S Ensuite PS Privacy Screen R Refuse 🕅 Tall Unit 💢 Fridge/Freezer 🖱 Heating Unit 💼 Washer/Dryer 🛄 Washer/Dryer Provision

Floor plans shown are for approximate measurements only. Exact layout and sizes may vary. All measurements may vary within a tolerance of 5%. The dimensions are not intended to be used for carpet sizes, appliance sizes or items of furniture. *Total area includes apartment and outdoor space. Courtyard for indicative purposes only.

BALCON BALCONY VIEWS SOUTH OVER LANDSCAPED COURTYARD VIEWS WEST OVER LANDSCAPED COURTYARD

VIEWS

~



third floor





HUUSE		
APARTMENT 292: 2 BEDROOM	89.3 sq m	961 sq ft*
Total Internal	83.9 sq m	903 sq ft
Living/Dining/Kitchen	3.30m x 8.09m	10'10" x 26'7"
Bedroom 1	2.91m x 4.85m	9'7" x 15'11"
Bedroom 2	2.75m x 4.40m	9'0" x 14'5"
Balcony	5.4 sq m	58 sq ft
APARTMENT 293: 2 BEDROOM	92.3 sq m	993 sq ft*
Total Internal	86.9 sq m	935 sq ft
Living/Dining/Kitchen	3.66m x 9.26m	12'0" x 30'5"
Bedroom 1	2.95m x 3.61m	9'8" x 11'10"
Bedroom 2	2.75m x 4.85m	9'0" x 15'11"
Balcony	5.4 sq m	58 sq ft
APARTMENT 294: 2 BEDROOM	87.7 sq m	945 sq ft*
Total Internal	81.9 sq m	882 sq ft
Living/Dining/Kitchen	3.43m x 8.73m	11'3" x 28'8"
Bedroom 1	2.99m x 3.38m	9'10" x 11'1"
Bedroom 2	2.65m x 4.65m	8'8" x 15'3"
Balcony	5.8 sq m	63 sq ft
APARTMENT 295: 2 BEDROOM	86.1 sq m	927 sq ft*
Total Internal	80.3 sq m	864 sq ft
Living/Dining/Kitchen	3.49m x 7.49m	11′5″ x 24′7″
Bedroom 1	2.78m x 4.13m	9'1" x 13'7"
Bedroom 2	2.81m x 4.14m	9'3" x 13'7"
Balcony	5.8 sq m	63 sq ft
APARTMENT 296: 1 BEDROOM	62.9 sq m	677 sq ft*
Total Internal	56.3 sq m	606 sq ft
Living/Dining/Kitchen	3.34m x 7.63m	10'11" x 25'0"
Bedroom	3.66m x 3.00m	12'0" x 9'10"
Balcony	6.6 sq m	71 sq ft
APARTMENT 297: 2 BEDROOM	98.3 sq m	1,058 sq ft*
Total Internal	91.4 sq m	984 sq ft
Living/Dining/Kitchen	4.98m x 8.15m	16'4" x 26'9"
Bedroom 1	3.11m x 2.75m	10'2" x 9'0"
Bedroom 2	3.00m x 3.48m	9'10" x 11'5"
Balcony	6.9 sq m	74 sq ft
		~
	ų.	
		to a los



N

961 sq ft*	APARTMENT 298: 2 BEDROOM	88.5 sq m	953 sq ft*
903 sq ft	Total Internal	84.5 sq m	910 sq ft
10'10" x 26'7"	Living/Dining/Kitchen	8.36m x 3.45m	27'5" x 11'4"
9'7" x 15'11"	Bedroom 1	4.01m x 2.74m	13'2" x 8'12"
9'0" x 14'5"	Bedroom 2	4.78m x 2.75m	15'8" x 9'0"
58 sq ft	Balcony	4 sq m	43 sq ft
993 sq ft*	APARTMENT 306: 2 BEDROOM	88 sq m	947 sq ft*
993 sq ft* 935 sq ft	APARTMENT 306: 2 BEDROOM	88 sq m 82.6 sq m	947 sq ft* 889 sq ft
· ·			· · ·
935 sq ft	Total Internal	82.6 sq m	889 sq ft
935 sq ft 12'0" x 30'5"	Total Internal Living/Dining/Kitchen	82.6 sq m 8.56m x 3.30m	889 sq ft 28'1" x 10'10"
935 sq ft 12'0" x 30'5" 9'8" x 11'10"	Total Internal Living/Dining/Kitchen Bedroom 1	82.6 sq m 8.56m x 3.30m 3.22m x 3.04m	889 sq ft 28'1" x 10'10" 10'7" x 9'12"

 1 BEDROOM
 2 BEDROOM
 HOMES RESERVED FOR FIRST TIME BUYERS
 COMMUNAL AREAS

 KEY
 C Cupboard
 E/S Ensuite
 PS Privacy Screen
 R Refuse
 Tall Unit
 Fridge/Freezer
 Theating Unit
 Washer/Dryer
 Washer/Dryer Provision

Floor plans shown are for approximate measurements only. Exact layout and sizes may vary. All measurements may vary within a tolerance of 5%. The dimensions are not intended to be used for carpet sizes, appliance sizes or items of furniture. *Total area includes apartment and outdoor space. Courtyard for indicative purposes only.

mensions are not intended to be used for carpet sizes, appliance sizes or items of furniture. "Total area includes apartment and outdoor space. Courtyard for indicative p



VIEWS

-

BALCONY

BALCON

KITCHEN



fourth floor

HANDLEY House



APARTMENT 310: 2 BEDROOM	89.2 sq m	960 sq ft*
Total Internal	83.9 sq m	903 sq ft
Living/Dining/Kitchen	3.30m x 8.09m	10'10" x 26'7"
Bedroom 1	2.91m x 4.85m	9'7" x 15'11"
Bedroom 2	2.75m x 4.40m	9'0" x 14'5"
Balcony	5.3 sq m	57 sq ft
APARTMENT 311: 2 BEDROOM	91.2 sq m	981 sq ft*
Total Internal	84 sq m	904 sq ft
Living/Dining/Kitchen	3.66m x 9.21m	12'0" x 30'3"
Bedroom 1	2.97m x 3.47m	9'9" x 11'5"
Bedroom 2	2.75m x 4.85m	9'0" x 15'11"
Balcony	5.3 sq m	57 sq ft
Terrace	1.9 sq m	20 sq ft
APARTMENT 312: 2 BEDROOM	86.1 sq m	927 sq ft*
Total Internal	78.8 sq m	848 sq ft
Living/Dining/Kitchen	3.42m x 8.73m	11'3" x 28'8"
Bedroom 1	3.19m x 3.13m	10'6" x 10'3"
Bedroom 2	2.65m x 4.41m	8'8" x 14'6"
Balcony	5.4 sq m	58 sq ft
Terrace	1.9 sq m	21 sq ft
APARTMENT 313: 2 BEDROOM	86.1 sq m	927 sq ft*
Total Internal	80.3 sq m	864 sq ft
Living/Dining/Kitchen	3.48m x 7.49m	11'5" x 24'7"
Bedroom 1	2.78m x 4.13m	9'1" x 13'7"
Bedroom 2	2.81m x 4.14m	9'3" x 13'7"
Balcony	5.8 sq m	63 sq ft
APARTMENT 314: 1 BEDROOM	62.9 sq m	677 sq ft*
Total Internal	56.3 sq m	606 sq ft
Living/Dining/Kitchen	3.34m x 7.63m	10'11" x 25'0"
Bedroom	3.66m x 3.00m	12'0" x 9'10"
Balcony	6.6 sq m	71 sq ft
APARTMENT 315: 3 BEDROOM	127 sq m	1,367 sq ft*
Total Internal	120.1 sq m	1,293 sq ft
Living/Dining/Kitchen	4.85m x 8.15m	15'11" x 26'9"
Bedroom 1	4.52m x 2.90m	14'10" x 9'6"
Bedroom 2	3.23m x 2.95m	10'7" x 9'8"
Bedroom 3	2.70m x 3.80m	8'10" x 12'6"
Balcony	6.9 sq m	74 sq ft

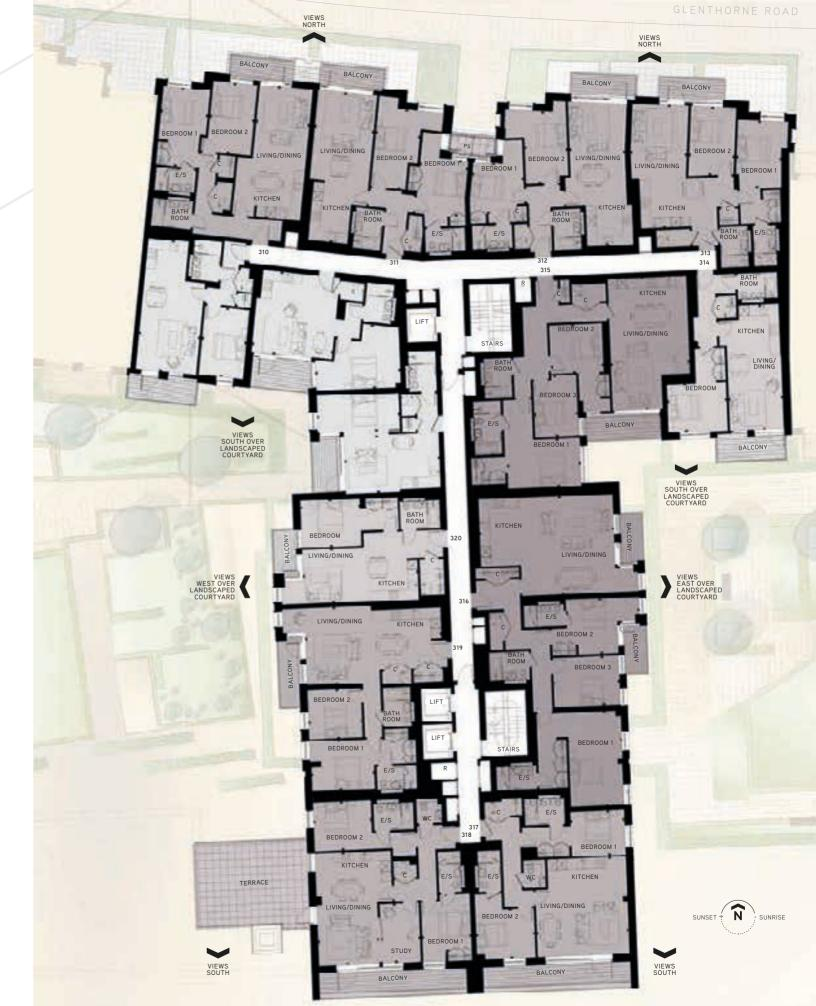
N

APARTMENT 316: 3 BEDROOM	154 sq m	1,658 sq ft*
Total Internal	146 sq m	1,572 sq ft
Living/Dining/Kitchen	8.23m x 6.01m	27'0" x 19'9"
Bedroom 1	3.29m x 5.79m	10'10" x 18'12
Bedroom 2	4.51m x 3.46m	14'10" x 11'4"
Bedroom 3	4.07m x 3.12m	13'4" x 10'3"
Balcony	8 sq m	86 sq ft
APARTMENT 317: 2 BEDROOM	98.4 sq m	1,060 sq ft*
Total Internal	87.2 sq m	939 sq ft
Living/Dining/Kitchen	5.65m x 5.97m	18'6" x 19'7"
Bedroom 1	3.32m x 2.75m	10'11" x 9'0"
Bedroom 2	3.62m x 3.06m	11'11" x 10'0"
Balcony	11.2 sq m	121 sq ft
APARTMENT 318: 2 BEDROOM	136.7 sq m	1,472 sq ft*
Total Internal	90.5 sq m	974 sq ft
Living/Dining/Kitchen	3.72m x 6.90m	12'2" x 22'8
Bedroom 1	3.03m x 3.57m	9'11" x 11'9"
Bedroom 2	3.57m x 3.02m	11'9" x 9'11"
Study	2.44m x 3.68m	8'0" x 12'1"
Balcony	11.2 sq m	121 sq ft
Terrace	35 sq m	377 sq ft
APARTMENT 319: 2 BEDROOM	93.7 sq m	1,008 sq ft*
Total Internal	88.2 sq m	949 sq ft
Living/Dining/Kitchen	8.36m x 4.67m	27'5" x 15'4"
Bedroom 1	3.89m x 3.04m	12'9" x 9'12"
Bedroom 2	3.30m x 3.06m	10'10" x 10'0'
Balcony	5.5 sq m	59 sq ft
APARTMENT 320: 1 BEDROOM	60.7 sq m	654 sq ft*
Total Internal	57.1 sq m	615 sq ft
Living/Dining/Kitchen	7.06m x 3.32m	23'2" x 10'11
Bedroom	3.67m x 2.90m	12'0" x 9'6"
	3.6 sg m	39 sq ft



● 1 BEDROOM ● 2 BEDROOM ● 3 BEDROOM ○ HOMES RESERVED FOR FIRST TIME BUYERS ○ COMMUNAL AREAS KEY C Cupboard E/S Ensuite PS Privacy Screen R Refuse 🕅 Tall Unit 💢 Fridge/Freezer 🖱 Heating Unit 💼 Washer/Dryer 🛄 Washer/Dryer Provision

Floor plans shown are for approximate measurements only. Exact layout and sizes may vary. All measurements may vary within a tolerance of 5%. The dimensions are not intended to be used for carpet sizes, appliance sizes or items of furniture. *Total area includes apartment and outdoor space. Courtyard for indicative purposes only.



fifth floor





PREMIER APARTMENT 324: 3 BEDROOM

	161.1 sq m	1,734 sq ft*	
Total Internal	129.6 sq m	1,395 sq ft	Total Internal
Living/Dining/Kitchen	8.01m x 6.84m	26'3" x 22'5"	Living/Dining/Kitchen
Bedroom 1	3.25m x 3.99m	10'8" x 13'1"	Bedroom 1
Bedroom 2	2.89m x 3.62m	9'6" x 11'11"	Bedroom 2
Bedroom 3	2.75m x 3.62m	9'0" x 11'11"	Bedroom 3
Terrace	31.5 sq m	339 sq ft	Balcony

PREMIER APARTMENT 325: 3 BEDROOM

	150.9 sq m	1,625 sq ft*
Total Internal	117.6 sq m	1,266 sq ft
Living/Dining/Kitchen	7.68m x 6.05m	25'2" x 19'10"
Bedroom 1	3.63m x 3.32m	11'11" x 10'11"
Bedroom 2	2.77m x 3.15m	9'1" x 10'4"
Bedroom 3	2.74m x 3.38m	8'12" x 11'1"
Terrace	33.3 sq m	359 sq ft
APARTMENT 326: 1 BEDROOM	62.9 sq m	677 sq ft*
Total Internal	56.3 sq m	606 sq ft
Living/Dining/Kitchen	3.34m x 7.63m	10'11" x 25'0"
Bedroom	3.66m x 3.00m	12'0" x 9'10"
Balcony	6.6 sq m	71 sq ft

Total Internal 120.1 sq m 1,293 sq ft Living/Dining/Kitchen 4.85m x 8.15m 15'11" x 26'9' Bedroom 1 4.52m x 2.90m 14'10" x 9'6" 3.23m x 5.39m 10'7" x 17'8" Bedroom 2 2.70m x 3.80m 8'10" x 12'6" Bedroom 3 Balcony 6.9 sq m 74 sq ft

Bedroom 3 Balcony	4.07m x 3.12m 8 sq m	13'4" x 10'3" 86 sq ft
APARTMENT 329: 2 BEDROOM	98.4 sq m	1,060 sq ft*
Total Internal	87.2 sq m	939 sq ft
Living/Dining/Kitchen	5.65m x 5.97m	18'6" x 19'7"
Bedroom 1	3.32m x 2.76m	10'11" x 9'1"
Bedroom 2	3.62m x 3.06m	11'11" x 10'0"
Balcony	11.2 sq m	121 sq ft
APARTMENT 330: 2 BEDROOM	101.7 sq m	1,095 sq ft*
Total Internal	90.5 sq m	974 sq ft
Living/Dining/Kitchen	3.72m x 6.90m	12'2" x 22'8'
Bedroom 1	3.03m x 3.57m	9'11" x 11'9"
Bedroom 2	3.53m x 3.02m	11'7" x 9'11"
Study	2.44m x 3.68m	8'0" x 12'1"
Balcony	11.2 sq m	121 sq ft
APARTMENT 331: 2 BEDROOM	93.2 sq m	1,003 sq ft*
Total Internal	87.7 sq m	944 sq ft
Living/Dining/Kitchen	8.36m x 4.67m	27'5" x 15'4"
Bedroom 1	3.86m x 3.04m	12'8" x 9'12"
Bedroom 2	3.30m x 3.06m	10'10" x 10'0'
Balcony	5.5 sq m	59 sq ft
APARTMENT 332: 1 BEDROOM	60.7 sq m	654 sq ft*
Total Internal	57.1 sq m	615 sq ft
Living/Dining/Kitchen	7.06m x 3.32m	23'2" x 10'11
Bedroom	6.01m x 2.88m	19'9" x 9'5"



🕚 1 BEDROOM 🌑 2 BEDROOM 🌑 3 BEDROOM 🜑 3 BEDROOM PREMIER 🔘 HOMES RESERVED FOR FIRST TIME BUYERS 🔘 COMMUNAL AREAS KEY C Cupboard E/S Ensuite PS Privacy Screen R Refuse 🕅 Tall Unit 💢 Fridge/Freezer 🖱 Heating Unit 🔤 Washer/Dryer L

Floor plans shown are for approximate measurements only. Exact layout and sizes may vary. All measurements may vary within a tolerance of 5%. The dimensions are not intended to be used for carpet sizes, appliance sizes or items of furniture. *Total area includes apartment and outdoor space. Courtyard for indicative purposes only.



N

1,570 sq ft

153.9 sq m 1,656 sq ft*

8.31m x 6.01m 27'3" x 19'9"

3.29m x 5.79m 10'10" x 18'12" 4.51m x 3.46m 14'10" x 11'4"

145.9 sq m

PREMIER APARTMENT 328: 3 BEDROOM

~ TERRACE VIEWS SOUTH OVER LANDSCAPED COURTYARD VIEWS WEST OVER LANDSCAPED COURTYARD KITCHE BEDROOM VIEWS WEST STUDY \checkmark VIEWS

VIEWS



sixth floor

MATCHAM HOUSE

Balcony

Terrace

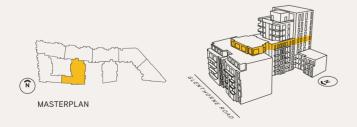
APARTMENT 334: 2 BEDROOM	91.8 sq m	988 sq ft*	APARTMENT 337: 2 BEDROOM	88.5 sq m	952 sq ft*
Total Internal	85.6 sq m	921 sq ft	Total Internal	83.3 sq m	897 sq ft
Living/Dining/Kitchen	8.66m x 4.66m	28'5" x 15'3"	Living/Dining/Kitchen	5.05m x 6.68m	16'7" x 21'11"
Bedroom 1	4.40m x 3.09m	14'5" x 10'2"	Bedroom 1	3.02m x 3.04m	9'11" x 9'12"
Bedroom 2	3.20m x 3.04m	10'6" x 9'12"	Bedroom 2	3.99m x 2.65m	13'1" x 8'8"
Balcony	6.2 sq m	67 sq ft	Balcony	5.2 sq m	55 sq ft
PREMIER APARTMENT 335: 3 B			APARTMENT 338: 2 BEDROOM	98.3 sq m	1,059 sq ft*
FREMIER AFARIMENT 335: 5 B	235.2 sq m	2,531 sq ft*	Total Internal	87.1 sq m	938 sq ft
	· · · · · · · · · · · · · · · · · · ·		Living/Dining/Kitchen	5.68m x 5.97m	18'8" x 19'7"
Total Internal	166.3 sq m	1,790 sq ft	Bedroom 1	3.33m x 2.76m	10'11" x 9'1"
Living/Dining/Kitchen	4.88m x 12.63m	16'0" x 41'5"	Bedroom 2	3.62m x 3.04m	11'11" x 9'12"
Bedroom 1	4.36m x 3.18m	14'4" x 10'5"	Balcony	11.2 sq m	121 sq ft
Bedroom 2	3.48m x 3.82m	11'5" x 12'6"			
Bedroom 3	3.85m x 3.02m	12'8" x 9'11"	APARTMENT 339: 2 BEDROOM	101.7 sg m	1,095 sq ft*
Balcony	9.7 sq m	104 sq ft	Total Internal	00 5	076 6
Terrace	59.2 sq m	637 sq ft		90.5 sq m	974 sq ft
			Living/Dining/Kitchen	3.72m x 6.90m	12'2" x 22'8"
PREMIER APARTMENT 336: 3 B	EDROOM		Bedroom 1	3.03m x 3.57m	9'11" x 11'9"
	247.9 sq m	2,668 sq ft*	Bedroom 2	3.57m x 3.02m	11'9" x 9'11"
Tatal latence l	1(0	1722 (1	Study	2.44m x 3.68m	8'0" x 12'1"
Total Internal	160 sq m	1,722 sq ft	Balcony	11.2 sq m	121 sq ft
Living/Dining/Kitchen	5.05m x 12.63m	16'7" x 41'5"			
Bedroom 1	4.27m x 3.10m	14'0" x 10'2"			
Bedroom 2	3.45m x 2.87m	11'4" x 9'5"			
Bedroom 3	2.80m x 2.85m	9'2" x 9'4"			

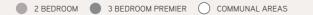
55 sq ft

891 sq ft

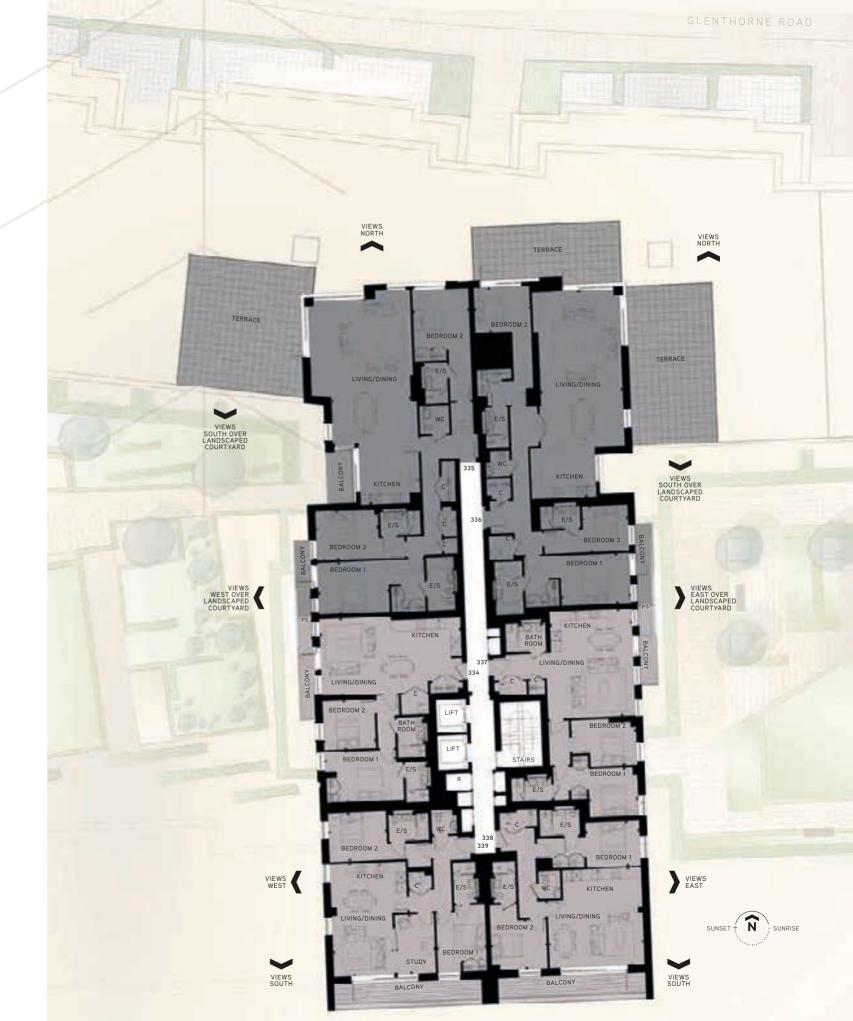
5.2 sq m

82.7 sq m





KEY C Cupboard E/S Ensuite PS Privacy Screen R Refuse 🔀 Tall Unit 🔀 Fridge/Freezer 🖱 Heating Unit 📄 Washer/Dryer 💭 Washer/Dryer Provision

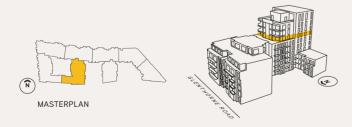


seventh floor

MATCHAM HOUSE

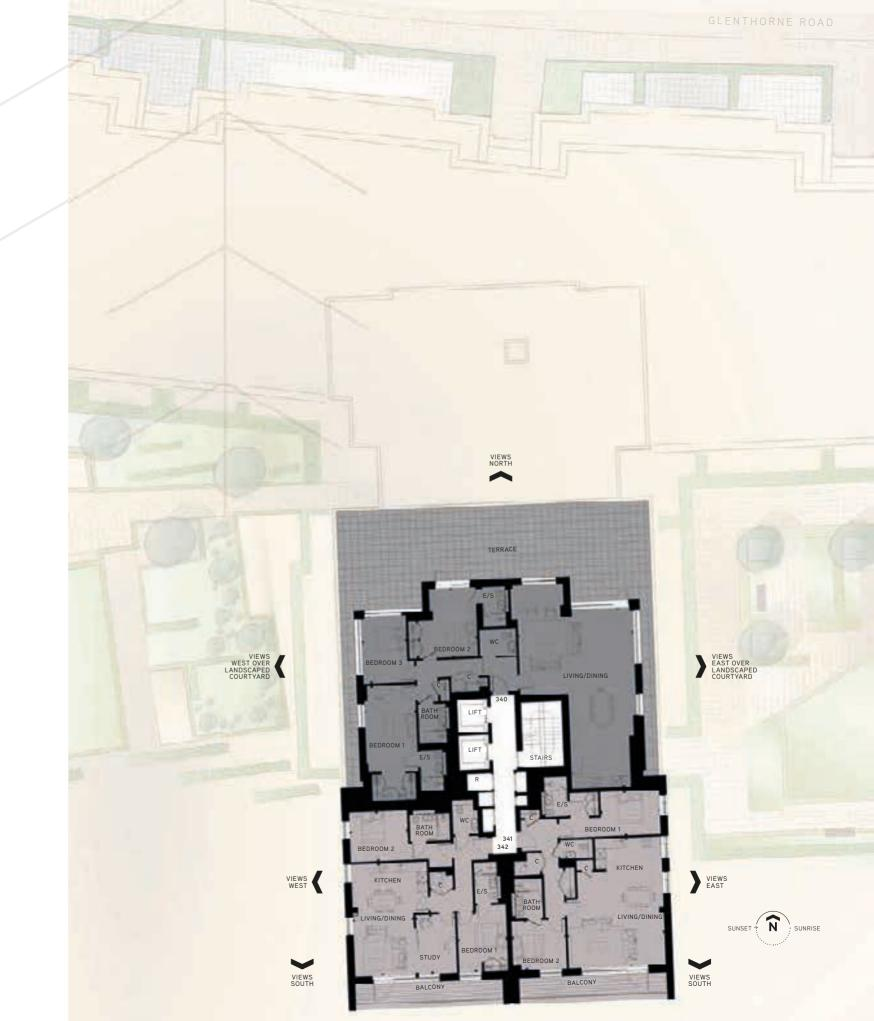
PREMIER APARTMENT 340: 3 BEDROOM

	274.5 sq m	2,952 sq ft*
Total Internal	155.4 sq m	1,673 sq ft
Living/Dining/Kitchen	7.09m x 11.00m	23'3" x 36'1"
Bedroom 1	3.16m x 5.36m	10'4" x 17'7"
Bedroom 2	3.63m x 4.29m	11'11" x 14'1"
Bedroom 3	2.75m x 4.11m	9'0" x 13'6"
Terrace	118.9 sq m	1,279 sq ft
APARTMENT 341: 2 BEDROOM	110.7 sq m	1,192 sq ft*
Total Internal	99.5 sq m	1,071 sq ft
Living/Dining/Kitchen	5.95m x 7.85m	19'6" x 25'9"
Bedroom 1	3.64m x 2.79m	11'11" x 9'2"
Bedroom 2	3.32m x 3.04m	10'11" x 9'12"
Balcony	11.2 sq m	121 sq ft
APARTMENT 342: 2 BEDROOM	105 sq m	1,130 sq ft*
Total Internal	93.7 sq m	1,009 sq ft
Living/Dining/Kitchen	3.72m x 6.90m	12'2" x 22'8"
Bedroom 1	3.04m x 3.68m	9'12" x 12'1"
Bedroom 2	3.57m x 3.07m	11'9" x 10'1"
Study	2.43m x 3.68m	7'12" x 12'1"
Balcony	11.2 sq m	121 sq ft



● 2 BEDROOM ● 3 BEDROOM PREMIER ○ COMMUNAL AREAS

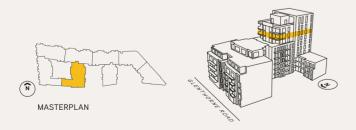
KEY C Cupboard E/S Ensuite PS Privacy Screen R Refuse 🕅 Tall Unit 💢 Fridge/Freezer 🖱 Heating Unit 💼 Washer/Dryer 🛄 Washer/Dryer Provision



eighth floor

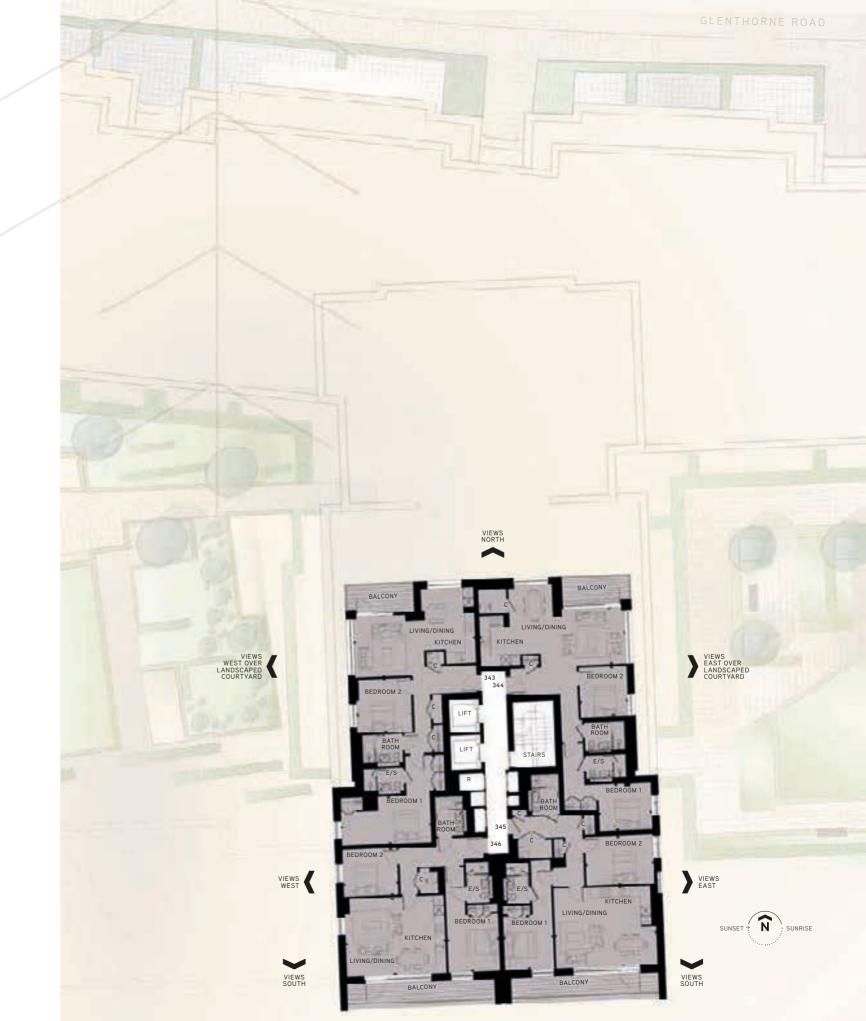
MATCHAM House

APARTMENT 343: 2 BEDROOM	96.2 sq m	1,035 sq ft*
Total Internal	89.6 sq m	964 sq ft
Living/Dining/Kitchen	7.45m x 3.75m	24'5" x 12'4"
Bedroom 1	5.50m x 2.95m	18'1" x 9'8"
Bedroom 2	3.41m x 3.32m	11'2" x 10'11'
Balcony	6.6 sq m	71 sq ft
APARTMENT 344: 2 BEDROOM	92.1 sq m	991 sq ft*
Total Internal	85.5 sq m	920 sq ft
Living/Dining/Kitchen	8.92m x 3.51m	29'3" x 11'6"
Bedroom 1	3.24m x 2.99m	10'8" x 9'10"
Bedroom 2	2.95m x 3.14m	9'8" x 10'4"
Balcony	6.6 sq m	71 sq ft
APARTMENT 345: 2 BEDROOM	98.1 sq m	1,056 sq ft*
Total Internal	86.9 sq m	935 sq ft
Living/Dining/Kitchen	6.22m x 4.92m	20'5" x 16'2"
Bedroom 1	3.05m x 3.40m	10'0" x 11'2"
Bedroom 2	4.18m x 2.94m	13'9" x 9'8"
Balcony	11.2 sq m	121 sq ft
APARTMENT 346: 2 BEDROOM	90.1 sq m	970 sq ft*
Total Internal	78.9 sq m	849 sq ft
Living/Dining/Kitchen	6.11m x 4.80m	20'1" x 15'9"
Bedroom 1	3.19m x 3.56m	10'6" x 11'8"
Bedroom 2	3.36m x 2.84m	11'0" x 9'4"
Balcony	11.2 sq m	121 sq ft



2 BEDROOM COMMUNAL AREAS

KEY C Cupboard E/S Ensuite PS Privacy Screen R Refuse 🕅 Tall Unit 💢 Fridge/Freezer 🖱 Heating Unit 🕞 Washer/Dryer I 🚛 Washer/Dryer I 🚛 Washer/Dryer Provision



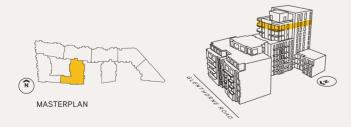
ninth floor

MATCHAM HOUSE

APARTMENT 347: 2 BEDROOM	96.2 sq m	1,035 sq ft*
Total Internal	89.6 sq m	964 sq ft
Living/Dining/Kitchen	7.45m x 3.75m	24'5" x 12'4"
Bedroom 1	5.50m x 2.95m	18'1" x 9'8"
Bedroom 2	3.41m x 3.26m	11'2" x 10'8"
Balcony	6.6 sq m	71 sq ft
APARTMENT 348: 2 BEDROOM	93.3 sq m	1,004 sq ft*
APARTMENT 348: 2 BEDROOM Total Internal	93.3 sq m 86.7 sq m	1,004 sq ft* 933 sq ft
Total Internal	86.7 sq m	933 sq ft
Total Internal Living/Dining/Kitchen	86.7 sq m 8.92m x 3.51m	933 sq ft 29'3" x 11'6"

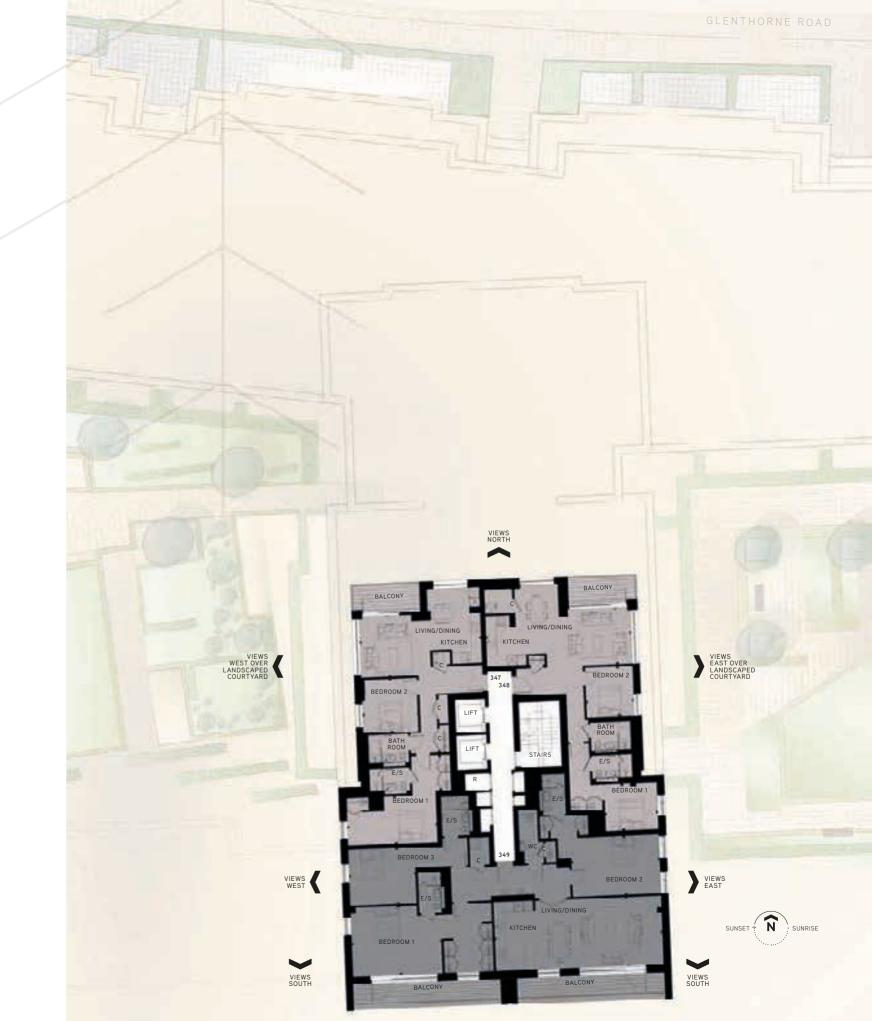
PREMIER APARTMENT 349: 3 BEDROOM

	188.2 sq m	2,027 sq ft*
Total Internal	165.8 sq	1,785 sq ft
Living/Dining/Kitchen	10.29m x 4.28m	33'9" x 14'1"
Bedroom 1	5.51m x 4.27m	18'1" x 14'0"
Bedroom 2	5.42m x 3.58m	17'9" x 11'9"
Bedroom 3	4.08m x 3.36m	13'5" x 11'0"
Balcony	22.4 sq m	242 sq ft



● 2 BEDROOM ● 3 BEDROOM PREMIER ○ COMMUNAL AREAS

KEY C Cupboard E/S Ensuite PS Privacy Screen R Refuse 🕅 Tall Unit 💢 Fridge/Freezer 🖱 Heating Unit 💼 Washer/Dryer 门 Washer/Dryer Provision



tenth floor

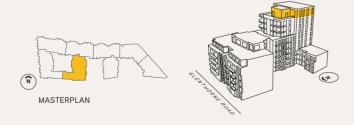
MATCHAM HOUSE

PREMIER APARTMENT 350: 3 BEDROOM PENTHOUSE

	186.4 sq m	2,006 sq ft*
Total Internal	114.1 sq m	1,228 sq ft
Living/Dining/Kitchen	5.58m x 6.90m	18'4" x 22'8"
Bedroom 1	3.18m x 3.17m	10'5" x 10'5"
Bedroom 2	3.23m x 2.88m	10'7" x 9'5"
Bedroom 3	2.75m x 3.55m	9'0" x 11'8"
Terrace	72.3 sq m	778 sq ft
Ceiling Height	3.3m	10'10"

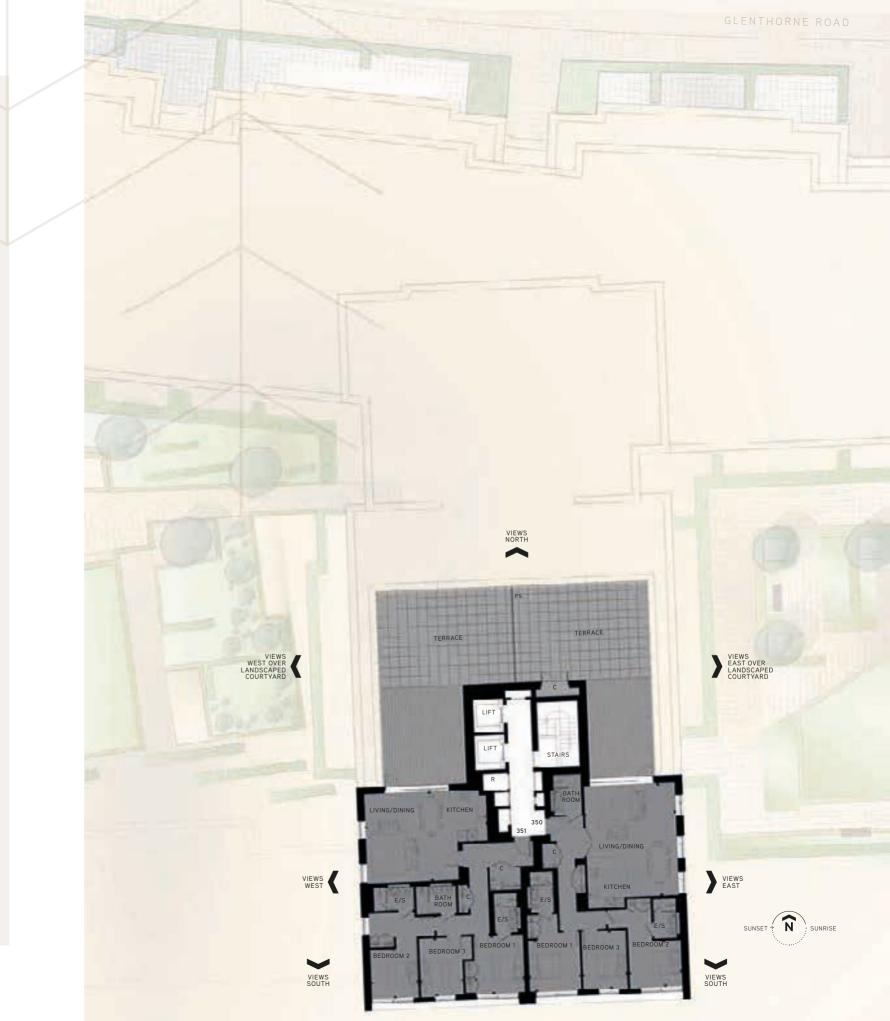
PREMIER APARTMENT 351: 3 BEDROOM PENTHOUSE

	193.5 sq m	2,084 sq ft*
Total Internal	114.5 sq m	1,233 sq ft
Living/Dining/Kitchen	7.47m x 5.45m	24'6" x 17'11"
Bedroom 1	3.05m x 3.55m	10'0" x 11'8"
Bedroom 2	2.90m x 2.97m	9'6" x 9'9"
Bedroom 3	2.65m x 3.55m	8'8" x 11'8"
Terrace	79 sq m	851 sq ft
Ceiling Height	3.3m	10'10"



3 BEDROOM PREMIER
 COMMUNAL AREAS

KEY C Cupboard E/S Ensuite PS Privacy Screen R Refuse 🕅 Tall Unit 💢 Fridge/Freezer 🖱 Heating Unit 💼 Washer/Dryer 🕌 Washer/Dryer Provision





the apartment specification

the innate style of the geometric designs is complemented by fixtures, fittings and design of the highest quality

- Comfort cooling to principal rooms¹
- / Timber effect flooring to living room, kitchen, and hallway
- Carpet to bedrooms
- Painted doors, architraves and skirting
- Wardrobe to master bedroom²
- Balcony or terrace to all apartments
- / Ten year NHBC warranty from date of legal completion
- Two year St George warranty
- ✓ 999 year lease from 1 January 2014

- lighters throughout
- room and bedrooms
- completion on a 12 month contract³
- / Integrated Bosch fridge/ freezer

microwave

- Contemporary single bowl kitchen sink with feature tap⁷
- Recycling bin

BATHROOM & ENSUITES

- Villeroy & Boch basin and WC with soft close seat
- shaver socket
 - Feature vanity unit, with Villeroy & Boch basin and composite stone top⁵
 - Vado graphite black tap, shower head and control
 - Ceramic wall tiling to shower area or above bath6
 - Black electric heated towel rail
 - Robe hooks
 - Black framed bath/shower screen⁶

KITCHEN

- ✓ White LED ceiling down
- / Dimmer switches to living
- Sky Q supplied from
- Fibre broadband connection⁴
- Bosch washer/dryer to hallway cupboard

- Bespoke vanity unit with
 - integrated mirror, storage,

- Bespoke fitted kitchen
- Composite stone worktop
 - with tiled splashback⁵
- Integrated black Bosch oven
- Integrated black Bosch touch
 - control electric induction hob
- Integrated black Bosch
- Integrated Bosch dishwasher

- ✓ 24-hour Concierge⁸
- Interior designed entrance lobbies, lifts and corridors
- Residents' gym⁸

- Cycle storage⁹
- Allocated car parking¹⁰

SECURITY

- Multi-point door locking system to entrance door with spy-hole
- Colour video door entry phone system with link to Concierge
- CCTV security system to entrance lobby and development⁸

- Your attention is drawn to the fact that it may not be possible to provide the branded products as referred to in the specification. In such cases, a similar alternative will be provided. St George reserves the right to make these changes as required. A number of choices and options are available to personalise your home. Choices and options are subject to timeframes, availability and change.
- 1. The comfort cooling system is designed to provide an ambient temperature within the apartment for the majority of external temperatures. This may not be achieved in extreme temperature conditions
- 2. Additional wardrobe provided to bedroom 2 in three bedroom homes
- 3. Provision for Sky to living room and master bedroom TV point. Additional boxes subject to purchaser arrangements and contract directly with Sky
- 4. Subject to future connection by purchaser
- 5. Marble and composite stone are natural products and therefore materials used are subject to natural variations
- 6. Where applicable
- 7. One bedroom homes with single bowl and $1 \ensuremath{^{1\!\!/_{\!\!2}}}$ bowl in two and three bedroom homes
- 8. Payable via the service charge
- 9. Terms and conditions apply
- 10. Parking available for specific homes only, subject to extra cost and availability, Please liaise with Sales Consultants for further details



elite & premier specification

enjoy those extra touches that mean so much – upgrade your new home to Elite or Premier specification

elite specification

Features the following enhancements to the Apartment Specification

/ Fitted wardrobe to Bedroom 2 / Siemens washer/dr

BATHROOM & ENSUITES

- Ceramic wall tiling throughout
- Feature wall tiling to shower area or above bath1
- Bespoke coloured shower tray

premier specification

Features the following enhancements to the Elite Specification

BATHROOM & ENSUIT

- Herringbone engineered timber floor to living room, kitchen and hallway
- / Herringbone carpet to bedrooms
- Fitted wardrobe with drawer

/ Ceramic textured

Ceramic textured

or above bath¹

/ Underfloor heating

- pack and integrated lighting

- Sky Q Experience to principal rooms⁴
- Electronic lighting dimmers⁵

ELECTRICAL	 Integrated black Siemens microwave
 Siemens washer/dryer to hallway cupboard 	 Integrated Siemens dishwasher
KITCHEN	 Integrated Siemens fridge/ freezer
	Integrated wine cooler ²
Integrated black Siemens oven	/ Marble effect composite stone
Integrated black Siemens touch control electric induction hob	worktop and splashback ³

THROOM & ENSUITES	KITCHEN
Ceramic textured wall tiling throughout	 Breakfast bar with feature pendant lighting⁶
Ceramic textured feature	Integrated black Miele oven
wall tiling to shower area	Integrated black Miele touch

ck Miele touch control electric hob / Integrated black Miele microwave Integrated Miele dishwasher

/ Integrated Miele fridge/ freezer

Black boiling water tap

Your attention is drawn to the fact that it may not be possible to provide the branded products as referred to in the specification. In such cases, a similar alternative will be provided. St George reserves the right to make these changes as required. A number of choices and options are available to personalise your home. Choices and options are subject to timeframes, availability and change.

- 1. Where applicable
- 2. Slimline wine cooler provided to one bedroom homes
- 3. Marble and composite stone are natural products and therefore materials used are subject to natural variations
- 4. Principal rooms defined as bedrooms and living/dining room
- 5. To living room and master bedroom
- 6. To select homes as shown on floor plans

a warm welcome



DRY CLEANING

LOCAL KNOWLEDGE

KEY HOLDING

TAXI ORDERING

POST & PARCELS

PARKING ADVICE

RESIDENTS' GYM



24-hour facilities and amenities. The 24-hour Concierge* is designed to give you all you need – and always with that little bit more: local knowledge, key holding, parking advice, ordering a taxi, arranging dry cleaning or your post. Visit the main reception to be assured of a warm welcome - perhaps on your way to the private gym, a complete, air-conditioned fitness suite exclusive to residents, featuring all the latest equipment.

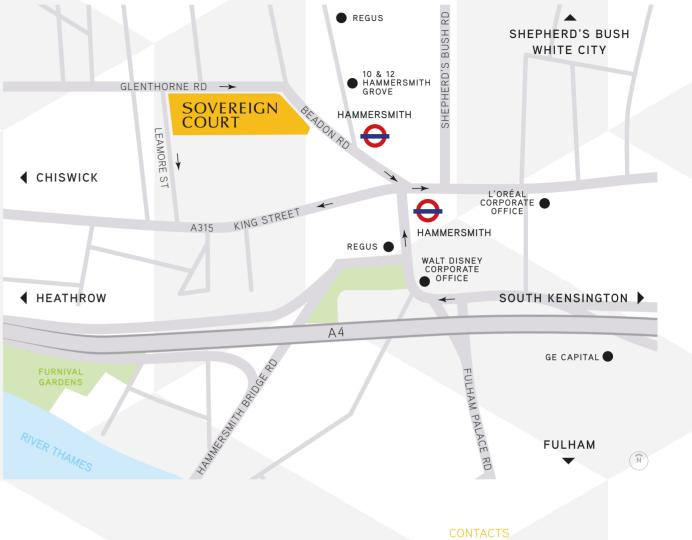








the perfect starting point for wherever you desire to be



Sovereign Court is located on Beadon Road in Hammersmith.

The development is just a short walk (125m), from two underground stations, and is less than 20 minutes from Central London by taxi.

Maps are not to scale and show approximate locations only. The information in this document is indicative and is intended to act as a guide only as to the finished product. Accordingly, due to the St George policy of continuous improvement, the finished product may vary from the information provided. These particulars should not be relied upon as accurately describing any of the specific matters described by any order under the Property. Misdescriptions Act 1991. This information does not constitute a contract, or warranty. The dimensions given on plans are subject to minor variations and are not intended to be used for carpet sizes or items of furniture. Sovereign Court and any Block House name, are for marketing purposes only and are not intended to necessarily form part of the postal addresses. T417/11/19



www.sovereign-court.com Proud to be a member of the Berkeley Group of companie

Show Apartments & Marketing Suite, Beadon Road, Hammersmith, London W6 OBT 020 8741 2400 www.sovereign-court.com sovereigncourt@stgeorgeplc.com











designed for life

Our customers are at the heart of all our decisions. We aim to understand their needs and consistently meet or exceed their expectations. The service we provide is professional, efficient and helpful to make the home buying process as straightforward and enjoyable as possible. Our levels of customer service aim to be comparable to other top brands.

All our customers are provided with a commitment that when they buy a new home from St George they can be safe in the knowledge that it is built to very high standards of design and quality, has low environmental impact and that they will enjoy an exceptional customer experience. Each customer receives tailored information relating to their purchase and has a dedicated point of contact throughout the customer journey.

As a company, we are committed to reducing energy, water and waste on our construction sites, in our offices and in the homes that we build. Almost all of our developments are built on brownfield land and we always take care to protect and enhance biodiversity and natural habitats. Our homes include features to encourage sustainable living such as dual-flush WCs, recycling bins and energy efficient white goods.

At St George, quality takes precedence, from choosing the right location and style of home, to the construction processes we practice, the materials we use and the specifications we put into our homes. For extra peace of mind, in addition to the 10 year warranty all new homes receive, St George operates a 2 year policy with dedicated Customer Service teams on hand 24 hours a day to deal with enquiries quickly and effectively.

As one of the UK's leading house builders, we are able to offer our customers an unrivalled choice of property location, size and type. From city penthouses to country retreats, modern studio apartments to traditional family homes, you will find the perfect home to match your requirements. Our homes are also built in some of Britain's most desirable locations from market towns and rural villages to major towns and cities, and countryside to the coast - we build in the locations you want to live.

A COMMITMENT TO CREATING SUSTAINABLE COMMUNITIES

St George's homes and developments are not just built for today. They are designed to enhance the neighbourhoods in which they are located permanently. We achieve this through our commitment to excellence in design, sensitive landscaping, sympathetic restoration, and impeccable standards of sustainability. We aim to address the needs not only of our customers but their neighbours and the broader community of which they are a part. It is a longterm view: we want to create exceptional places for people to live, work and relax in, and build communities that will thrive today and for years to come.



a commitment to the future

Over the years, The Berkeley Group has won many prestigious awards for the quality, design and sustainability of its developments.

Our Vision is Berkeley's plan for the business, designed to raise standards higher still. Our goal is to be a world-class company standards higher still. Our goal is to be a world-class company creating successful, sustainable places where people aspire to live

We take our responsibilities towards our customers, the environment, the workforce and the communities in which we work very seriously

Our plan for the business has five areas of focus:

Customers, Homes, Places, Operations and Our People.

creating successful, sustainable places where people aspire to live

AN EXCEPTIONAL CUSTOMER EXPERIENCE

We aim to put customers at the

heart of our decisions. Dedicated sales teams will provide exceptional service throughout the buying process, and teams will manage the customer relationship from exchange of contracts through to completion, delivery of the new home and after occupancy.

When you buy a new home from Berkeley you can be safe in the knowledge that it is built to very high standards of design and quality and has low environmental impact. We meet specific space standards for new homes and aim to deliver a home which has fibre broadband infrastructure.

HIGH QUALITY HOMES

Safety is a high priority on all of our construction sites. We also aim to have a positive impact on society and enable young and unemployed people to get into work through our support of the Berkeley Foundation.

Some features are only applicable to specific developments. Please ask sales negotiator for further information.

🛸 Berkeley Foundation

Berkeley takes social responsibility very seriously. In 2011 we set up The Berkeley Foundation, with the aim of supporting Britain's young people and their communities.

We do this through a number of partner charities that tackle some of the most pressing social problems affecting young people today, including homelessness and unemployment. The money raised comes part from the Berkeley Group, and also through the tireless and inventive efforts of our staff.

We have set a goal for The Berkeley Foundation to invest £10 million over the next five years to support young people and their communities. Every penny will be spent on charitable activities and worthy causes to ensure that maximum benefit is achieved.

www.berkeleyfoundation.org.uk www.berkeleygroup.co.uk



roud to be a member of the Berkeley Group



HANDLEY & MATCHAM HOUSE



OUR VISION

FIVE FOCUS AREAS

GREAT PLACES

We seek to create beautiful, successful places characterised by the quality of their design, external spaces, transport and access to jobs and amenities. These are places where people choose to live, work and spend their time and which directly encourage people's well-being and quality of life.

EFFICIENT AND CONSIDERATE OPERATIONS

We reduce the impact of the construction process on the local community by registering all of our sites with the Considerate Constructors Scheme. We set targets to reduce water, energy and waste. We work with our supply chain to ensure high quality services and materials are consistently provided.

A COMMITMENT TO PEOPLE AND SAFETY



St Edward



St James



notes:

notes:

notes:

notes:

